# Halogenated Flame Retardants: Do the Fire Safety Benefits Justify the Risks?

Susan D. Shaw,<sup>1</sup> Arlene Blum,<sup>2</sup> Roland Weber,<sup>3,4</sup> Kurunthachalam Kannan,<sup>5</sup> David Rich,<sup>6</sup> Donald Lucas,<sup>7</sup> Catherine P. Koshland,<sup>8</sup> Dina Dobraca,<sup>9</sup> Sarah Hanson<sup>10</sup> and Linda S. Birnbaum<sup>11</sup>

<sup>1</sup>Marine Environmental Research Institute, Center for Marine Studies, Blue Hill, ME 04614 USA; <sup>2</sup>Dept of Chemistry, University of California, Berkeley, CA 94720 USA; <sup>3</sup>MTM Research Center, Örebro University, SE 701 82 Örebro, Sweden; <sup>4</sup>POPs Environmental Consulting, D-73035, Goeppingen, Germany; <sup>5</sup>Wadsworth Center, New York State Dept of Health, and Dept of Environmental Health Sciences, School of Public Health, State University of New York at Albany, NY 12201-0509 USA; <sup>6</sup>Combustion and Fire Processes Laboratory, University of California; <sup>7</sup>Lawrence Berkeley National Laboratory, Berkeley, CA 94720 USA; <sup>8</sup>Environmental Health Science, School of Public Health, University of California, Berkeley, CA 94720, USA; <sup>9</sup>Council of State and Territorial Epidemiologists, Atlanta, GA 30341, USA; <sup>10</sup>Green Science Policy Institute, Berkeley, CA, 94708, USA; <sup>11</sup>National Cancer Institute, National Institutes of Health, Department of Health and Human Services, Research Triangle Park, NC 27709 USA

Abstract: Since the 1970s, an increasing number of regulations have expanded the use of brominated and chlorinated flame retardants. Many of these chemicals are now recognized as global contaminants and are associated with adverse health effects in animals and humans, including endocrine and thyroid disruption, immunotoxicity, reproductive toxicity, cancer, and adverse effects on fetal and child development and neurologic function. Some flame retardants such as polybrominated diphenyl ethers (PBDEs) have been banned or voluntarily phased out by manufacturers because of their environmental persistence and toxicity, only to be replaced by other organohalogens of unknown toxicity. Despite restrictions on further production in some countries, consumer products previously treated with banned retardants are still in use and continue to release toxic chemicals into the environment, and the worldwide use of organohalogen retardants continues to increase. This paper examines major uses and known toxic effects of commonly-used organohalogen flame retardants, replacements for those that have been phased out, their combustion by-products, and their effectiveness at reducing fire hazard. Policy and other solutions to maintain fire safety while reducing toxicity are suggested. The major conclusions are: (1) Flammability regulations can cause greater adverse environmental and health impacts than fire safety benefits. (2) The current options for end-of-life disposal of products treated with organohalogens retardants are problematic. (3) Life-cycle analyses evaluating benefits and risks should consider the health and environmental effects of the chemicals, as well as their fire safety impacts. (4) Most fire deaths and most fire injuries result from inhaling carbon monoxide, irritant gases, and soot. The incorporation of organohalogens can increase the yield of these toxic by-products during combustion. (5) Fire-safe cigarettes, fire-safe candles, child-resistant lighters, sprinklers, and smoke detectors can prevent fires without the potential adverse effects of flame retardant chemicals. (6) Alternatives to organohalogen flame retardant chemicals include using less flammable materials, design changes, and safer chemicals. To date, before evaluating their health and environmental impacts, many flame retardant chemicals have been produced and used, resulting in high levels of human exposure. As a growing literature continues to find adverse impacts from such chemicals, a more systematic approach to their regulation is needed. Before implementing new flammability standards, decision-makers should evaluate the potential fire safety benefit versus the health and environmental impacts of the chemicals, materials, or technologies likely to be used to meet the standard. Reducing the use of toxic or untested flame retardant chemicals in consumer products can protect human and animal health and the global environment without compromising fire safety.

© 2010 Freund Publishing House, Limited.

**Keywords:** Brominated flame retardants, chlorinated flame retardants, pentaBDE, octaBDE, decaBDE, PBDE, HBCD, TBBPA, PBDD/F, TDCPP, chlorinated Tris, brominated Tris, chlorinated paraffins, flammability standards, flame retardant regulations, fire safety, fire toxicity, replacement flame retardants, Technical Bulletin 117

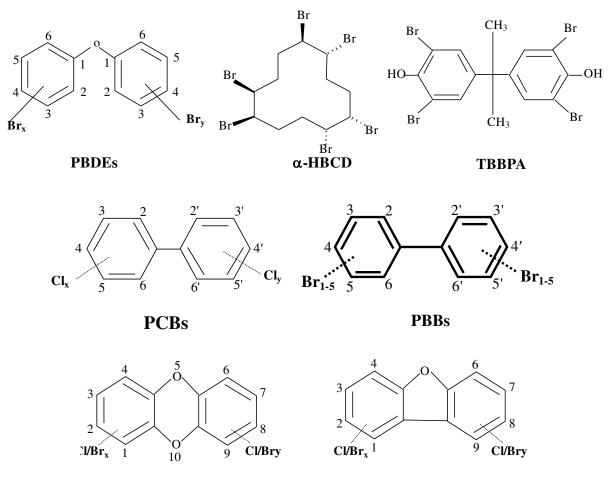
**Correspondence**: Susan Shaw, Marine Environmental Research Institute, Center for Marine Studies, Blue Hill, ME 04614 USA; e-mail: sshaw@meriresearch.org

**Table of Contents** 1. Introduction 2. Major Uses, Regulatory Restrictions, and **Replacement Flame Retardants** 2.1 Major Uses 2.2 Regulatory Restrictions and Replacement **Flame Retardant Chemicals** 3. Health Effects of Halogenated Flame Retardants in Animals and Humans **3.1 Polybrominated Diphenyl Ethers (PBDEs)** 3.1.1. Laboratory Animals 3.1.2 Humans 3.1.3 Wildlife: Fish, Birds, Marine Mammals 3.2 Tetrabromobisphenol A (TBBPA) 3.3 Hexabromocyclododecane (HBCD) 3.4 Short-Chain Chlorinated Paraffins (SCCPs) 3.5 PentaBDE Replacements: Firemaster 550 **Components and Chlorinated Tris (TDCPP)** 4. Brominated Flame Retardants Unintentionally **Produce Brominated Dioxins and Furans** 4.1 Environmental, Food, and Human Contamination 4.2 Toxicity of Brominated Dioxins and Furans 4.3 Formation and Release of Brominated Dioxins and Furans During the Life Cycle of Brominated **Flame Retardants** 5. End-of-Life Considerations for Halogenated

- Flame Retarded Materials 5.1 Recycling of Brominated Flame Retarded Materials 5.2 Combustion of Materials Containing Halogenated Flame Retardants 5.3 Landfilling and Release of Halogenated
  - Flame Retardants from Landfills
- 6. Flammability Standards and Their Implementation

6.1 California Home Furniture Standards: Technical Bulletins 117 and 116
6.2 California Technical Bulletin 133 (TB133) for Public Occupancies
6.3 CPSC Staff Draft Furniture Standard
6.4 CPSC Mattress Standard 16 CFR 1633
6.5 Standards for Electronics Enclosures
6.6 Building/Insulation Flammability Standards
6.7 Motor Vehicle Standards
7. Fire Safety Benefits of Halogenated Flame

- 7. Fire Safety Belefits of Halogenated Flame Retardants in Consumer Products
  7.1 Home Furniture (Technical Bulletin 117)
  7.2 Standards for Electronic Enclosures
  7.3 Building/Insulation Flammability Standards
  7.4 Effect of Halogenated Flame Retardants on Fire Effluent Toxicity
- 8. Safer Alternatives to Chemical Flame Retardants
  - 8.1 Fire-Safe Cigarettes
  - 8.2 Fire-Safe Candles
  - 8.3 Alternate Designs and Materials
  - 8.4 Safer Replacement Chemical Flame Retardants
- 9. Discussion: Policy Implications and Suggestions
  9.1 Reevaluating California TB117 to Maintain Fire Safety While Reducing the Use of Halogenated Flame Retardants
  9.2 Reconsideration of Small Open Flame Requirements for TV Sets in the EU and US
  9.3 Production of Two Kinds of Polystyrene, With and Without Added HBCD
  9.4 Life Cycle Analysis before Using Flame Retardants
  - 9.5 Reducing Exposure, Legacy Problems, andProduct End-Of-Life for Flame Retardants9.6 Chemical Regulation
- 10. Conclusions



# PCDDs/PBDDs

# **PCDFs/PBDFs**

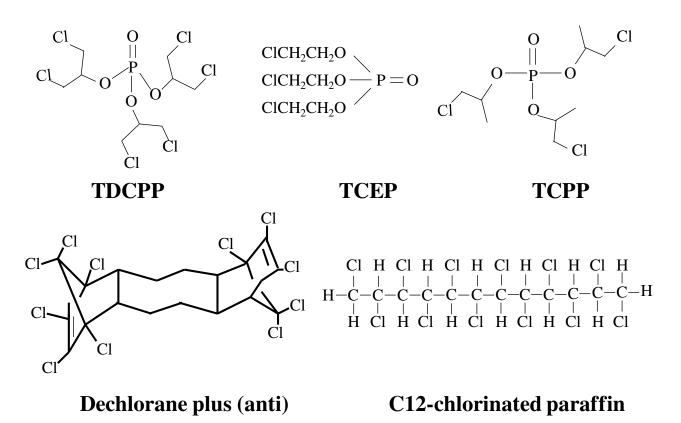
**Fig. 1:** Chemicals structures of brominated flame retardants PBDEs, HBCD, and TBBPA, and related halogenated chemicals including the polychlorinated biphenyls (PCBs), polybrominated biphenyls (PBBs), and brominated/chlorinated dioxins and furans

#### **1. INTRODUCTION**

Since the 1970s, an increasing number of regulations have rapidly expanded the global usage of brominated and chlorinated flame retardants. Manufacturers add halogenated organic chemicals to a wide range of products to increase their flame ignition resistance /1/. Brominated and chlorinated chemicals are the least expensive way to meet flammability requirements. When the regulations leading to their use were implemented, the potential adverse health and environmental impacts of flame retardant chemicals were not recognized

or fully understood. Furthermore, when selecting flame retardant materials, the primary criteria of the manufacturer are cost and performance.

The five brominated flame retardants (BFRs) that have been used most extensively are tetrabromobisphenol A (TBBPA), hexabromocyclododecane (HBCD), and three commercial mixtures of polybrominated diphenyl ethers (PBDEs) decabromodiphenyl ether (decaBDE), octabromodiphenyl ether (octaBDE), and pentabromodiphenyl ether (pentaBDE) (Figure 1). Although penta and octaBDE have been withdrawn from the market and decaBDE is being phased out, the



**Fig 2:** Chemical structures of chlorinated flame retardants in current use: TDCPP, [tris(1,3-dichloro-2-propyl) phosphate] also called TDCP or chlorinated Tris; TCEP or tris(2-chloroethyl) phosphate; TCPP or tris(1-chloro-2-propyl) phosphate, Dechlorane Plus, and chlorinated paraffins

overall production of halogenated flame retardants (HFRs) continues to rise rapidly /2,3/. Between 2001 and 2008, the volume of BFRs produced worldwide doubled from approximately 200,000 to 410,000 metric tons (mt) annually and between 2005 and 2008 CFRs increased from 82,000 to 190,000 mt /2,3/. In Asia, BFR output nearly doubled during 2005-2008, increasing from 139,000 to 246,000 mt and CFRs increased more than fivefold from 10,000 to 53,000 mt /3/.

The chlorinated flame retardants in current use in the United States (U.S.) include TDCPP, [tris(1,3-dichloro-2-propyl) phosphate] also called TDCP or chlorinated Tris; TCEP or tris(2chloroethyl) phosphate; TCPP or tris(1-chloro-2propyl) phosphate, Dechlorane Plus, and chlorinated paraffins /4-6/ (Figure 2). The Chemical Substance Inventory /7/ reports that between 10 and 50 million pounds of TDCPP were produced in 2006 in the U.S. The total chlorinated paraffin use in the U.S. is approximately 150 million pounds per year, divided among short chain (33 million pounds), medium chain (67 million pounds), and long chain (50 million pounds) /7/. In China the manufacture of chlorinated paraffins as flame retardants and for other uses is growing exponentially /8/.

Halogenated flame retardants enter the environment through multiple pathways, such as emission during manufacturing, from products in use, and combustion, leaching from landfills, or recycling at the end of the product's life. Since their introduction, HFRs have become widespread global contaminants and have been detected throughout the world in air, water, soil, sediment, sludge, dust, bivalves, crustaceans, fish, amphibians, reptiles, birds, mammals, and human tissues /9-15/. The contamination patterns worldwide reflect the consumption patterns of various countries and regions. For example, North America has used 95% or more of the pentaBDE produced globally /16/, and pentaBDE levels in the North American general population and biota are the highest in the world /9,13/.

Exposure to HFRs is associated with a wide range of adverse effects in animals and humans, including endocrine disruption, immunotoxicity, reproductive toxicity, effects on fetal/child development, thyroid and neurologic function, and cancer /9,17-20/.

At the end of life, hazardous flame retardants are often exported to developing countries and countries in transition such as China in electronic waste (e-waste), second-hand electronics, and used cars. E-waste is frequently recycled with primitive technologies such as open burning, resulting in severe human and environmental contamination by PBDEs, other halogenated flame retardants, as well as their combustion products /21-24/. Firefighters are also exposed to such combustion products, especially during cleanup after fires. Studies show elevated rates of cancers that are thought to be related to dioxin exposure among firefighters /25,26/.

After 30 years of widespread use, several HFRs have been banned or phased out because of their environmental persistence and toxicity, only to be replaced by chemicals of similar structure and unknown toxicity /9,18/. Despite restrictions, flame-retarded consumer and household products will remain a reservoir for release into the environment for years to come, and some formulations, such as HBCD, TBBPA, and TDCP, are still in high-volume global production and use.

In this paper we review the major uses of halogenated flame retardants, their regulatory restrictions and chemical replacements, toxic effects related to human and animal exposure, hazards of toxic degradation products, end of life considerations, flammability standards and their implementation, fire safety impacts, safer alternatives, and policy implications of continued use.

# 2. MAJOR USES, REGULATORY RESTRICTIONS AND REPLACEMENT FLAME RETARDANTS

#### 2.1 Major Uses

The major uses of halogenated flame retardant chemicals in North America are in (1) electronics, (2) building materials, including insulation, (3) transportation, and (4) home furnishings /1,9,17/. The chemicals are commonly used at levels up to 5% of the weight of polyurethane foam in furniture and baby products and 20% or more of the weight of the plastic of electronic housings /27/. The highest-volume flame retardant worldwide, TBBPA, is used mainly as a reactive flame retardant in electronics, including printed circuit boards and several types of polymers /2/. HBCD is an additive flame retardant used in polystyrene foam insulation in buildings and to a lesser extent in upholstery, textile coatings, cable, latex binders, and electrical equipment /1/. Chlorinated paraffins are widely used as secondary plasticizers and flame retardants in plastics, primarily polyvinyl chloride (PVC) /7/. Other minor uses are as a plasticizer and flame retardant additive to rubber formulations, paints and other coatings, and adhesives and sealants /28/.

PentaBDE was added primarily to polyurethane foams in furniture, baby products, and automobile and aircraft interiors /1,17/. The main use of octaBDE was in a variety of thermoplastic resins, in particular ABS (acrylonitrile-butadienestyrene) plastic, which can contain up to 12% by weight octa-BDE /29/. DecaBDE, the most widely used PBDE in all markets /2/, is added to various plastic polymers such as polyvinyl chloride, polycarbonates, and high-impact polystyrene, as well as back coating for textiles (commercial furniture, automobile fabrics, and carpets) /1/. Because of their high-volume use in consumer products over decades, PBDEs are unique among toxic chemicals in that they can be found at pound levels in homes, public places, and transportation.

# 2.2 Regulatory Restrictions and Replacement Flame Retardant Chemicals

Because of their environmental persistence and toxicity, many HFRs have been banned or voluntarily phased out /9,17/. Manufacturers, however, often replace a banned chemical with another one having similar characteristics. For example, in 1977 the U.S. Consumer Product Safety Commission (CPSC) banned brominated Tris-BP/tris (2,3-dibromopropyl) Tris or phosphate/ from children's sleepwear after the chemical was found to be a mutagen /30/. Brominated tris was also found to be absorbed into children's bodies /31/. The main replacement for brominated Tris was chlorinated Tris or TDCPP. After being found to be a mutagen as well /32/, chlorinated Tris was voluntarily removed from use in sleepwear in 1978. Both compounds are also probable human carcinogens /33,34/. Nevertheless, chlorinated Tris or TDCPP is currently used to meet California Technical Bulletin 117 (TB117), a unique California flammability standard that requires polyurethane foam in furniture and juvenile products to withstand exposure to a small open flame for 12 seconds.

Previously, from the 1980s until 2004, pentaBDE was primarily used in furniture and juvenile product foam to meet the California standard TB117, as well as in transportation. PentaBDE and other PBDEs are structurally similar to known human toxicants including polybrominated biphenyls (PBBs), polychlorinated biphenyls (PCBs), dioxins, and furans (Figure 1). Because of environmental and public health concerns, the penta- and octaBDE commercial formulations were banned in California in 2003, in Europe in 2004, and withdrawn from commerce in the U.S. in 2004 /35/. In May 2009, the principle congeners of the commercial products penta- and octaBDE were added to the Stockholm Convention list of persistent organic pollutants (POPs) /36/. These environmentally persistent, bioaccumulative, and toxic chemical mixtures are now banned from production. Furthermore, any remaining stockpiles must be eliminated or be subject to environmentally sound management.

DecaBDE, the third commercial PBDE, can break down into less brominated by-products that are more bioaccumulative and toxic /16,37-40/. DecaBDE was banned in Sweden in 2007, followed by partial bans in four U.S. states (Washington, Maine, Oregon, and Vermont), the European Union (2008), and Canada (2009). In December 2009, the U.S. Environmental Protection Agency (EPA) announced a negotiated three-year phase-out of this flame retardant in U.S. consumer products by three major global producers /41/.

Despite these restrictions, large amounts of upholstered furniture, juvenile products, and plastics containing PBDEs are still in use and must be disposed of after their lifetimes, creating outdoor reservoirs (e.g., landfills, wastewater treatment plants, electronic waste recycling facilities, or stockpiles of hazardous wastes) for the future dispersal of PBDEs to the environment. Moreover, large volumes of these materials are in the global recycling flow (e.g., plastic from waste electronics or polyurethane foam recycled to carpet padding) and will continue to be used in consumer products for a considerable time.

Major replacement chemicals for pentaBDE commercial mixtures in furniture and juvenile products (nursing pillows, baby carriers, high chairs) include Firemaster 550<sup>®</sup>, Firemaster 600<sup>®</sup> and TDCPP /4,42/. Firemaster 550<sup>®</sup>, contains: (1) triphenyl phosphate (TPP); (2) triaryl phosphate isopropylated; (3) 2-ethylhexyl-2,3,4,5-tetrabromobenzoate (TBB); and (4) Bis (2-ethyl

hexyl) tetrabromophthalate (TBPH) /43/. Two Firemaster 550<sup>®</sup> components, TBB and TBPH, have been detected in sewage sludge from wastewater treatment plants that discharge effluent into San Francisco Bay, California /44/, as well as in the blubber of dolphins and porpoises near flame retardant production facilities in south China /45/. Recent studies show that chlorinated Tris and Firemaster 550<sup>®</sup> components, as well as PBDEs, can migrate from foam products into indoor house dust /42/. These semi-volatile compounds can form thin films on walls and windows /46/. The inhalation and ingestion of contaminated dust has been shown to be a major route of human exposure, especially for children /42,47-49/.

A commonly used chlorinated flame retardant in the U.S. is chlorinated Tris or TDCPP, a pentaBDE replacement that was recently found in furniture and juvenile product foam, as well as in dust at similar levels to those of pentaBDE /42/. Other chlorinated phosphate flame retardants in include TCEP tris(2-chloro-ethyl) use or phosphate, which has been identified as a carcinogen by the World Health Organization /50/ and listed under Proposition 65 by the State of California /51/, and TCPP or tris(1-chloro-2propyl) phosphate, a common replacement for TCEP in the EU. TCPP is over 200 times more volatile than TDCP or pentaBDE, and TCEP is 200 times more volatile than TCPP, making TCEP the most volatile of the three commonly used chlorinated phosphate flame retardants /52,53/. The volatility data suggest that the exposure risk is highest from TCEP, followed by TCPP.

Replacements for the octaBDE and decaBDE mixtures include 1,2-Bis(2,4,6-tribromophenoxy) ethane (BTBPE; trade named FF-680) and decabromodiphenylethane (DBDPE). Both BTBPE and DBDPE have been reported in air, water, sewage sludge, sediment, mussels, fish, and birds/14,54-56/, and in house dust from the U.S. /43/. Current concentrations of DBDPE in eggs of herring gulls from the Great Lakes are similar to

or higher than those of BDE-209 and appear to be increasing after a comparatively short period of usage /54/, suggesting that DBDPE may be more persistent and/or bioaccumulative than decaBDE. High concentrations of DBDPE have also been reported in captive pandas /57/ and waterbirds /58/ from China's Pearl River Delta, where many e-waste recycling facilities are located.

Another alternative to decaBDE in plastic enclosures is HBCD /59/. In recent years, the global demand for HBCDs has increased in Europe and Asia, and temporal studies show that the levels of the most persistent stereoisomer,  $\alpha$ -HBCD, are increasing in biota and humans /10,13,15,60/. HBCD is presently banned in Norway and was cited by the European Union (EU) as one of the chemicals for priority action /61/. In addition, the Stockholm Convention and regulators in Canada, Australia, and Japan are evaluating its hazards /8/.

TBBPA, the highest volume flame retardant worldwide, is primarily a reactive BFR (90%) covalently bound to the polymer structure and less likely to be released into the environment than are additive flame retardants. TBBPA is of high ecotoxicologic concern because of its acute and chronic toxicity in several biota /62/. TBBPA, however, can be rapidly metabolized by mammalian liver and eliminated in bile, urine and feces /63,64/ and therefore has a lower potential for bioaccumulation. Nevertheless, TBBPA has been detected in various environmental media and biota including air, soils, water, sediment, and bird muscle from e-waste regions of China /65,66/; in water and sediment from English lakes /67/ and in bottlenose dolphins and bull sharks from the Florida Coast /13/. TBBPA can serve as a source of environmental bisphenol A (BPA), a compound of increasing concern that has been shown to break down in marine sediments /68,69/. Currently, no restrictions are placed on the production and use of TBBPA.

Chlorinated paraffins are commonly used as flame retardants in plastics. Other minor uses are

as flame retardants in rubber formulations, paints and coatings, and adhesives and sealants /28/. Short-chain chlorinated paraffins (SCCPs), which have 10 to 13 carbons, are persistent, bioaccumulative, and toxic to aquatic organisms at low concentrations /7,70/. SCCPs have been measured in air, sediment, surface waters, and wastewater /70,71/, as well as in freshwater aquatic species, marine mammals, and avian and terrestrial wildlife. In addition, SCCPs have been detected in human breast milk from Canada and the United Kingdom, and in food from Japan and Europe /70/. Currently, the EPA is planning to ban or restrict the manufacture, import, processing, or distribution of SCCPs /7/. A global ban on SCCPs is being considered under the Stockholm Convention /70/.

The chlorinated flame retardant, Dechlorane Plus, used in electrical wires, cable coatings, hard connectors in computers and plastic roofing materials, is a replacement for the flame retardant Dechlorane, which is identical to the banned pesticide Mirex /72/. Dechlorane Plus has been widely detected in sediment and biota in the Great Lakes /72-74/ and has been measured in household dust /75,76/ raising concern about human exposure. Considered a high production volume (HPV) compound in the U.S, Dechlorane Plus is currently unregulated and therefore is subject to the U.S. EPA's HPV challenge. Dechlorane Plus is included among Canada's 50 top priority compounds of environmental concern /77/.

# 3. HEALTH EFFECTS OF HALOGENATED FLAME RETARDANTS IN ANIMALS AND HUMANS

Exposure to HFRs has been associated with and/or causally related to numerous health effects in animals and humans, including endocrine disruption, immunotoxicity, reproductive toxicity, effects on fetal/child development, and cancer /9,17,18/.

#### **3.1 Polybrominated Diphenyl Ethers (PBDEs)**

3.1.1. Laboratory Animals. Experimental data (both in vivo and in vitro) show that PBDEs have the potential to disrupt the endocrine system at multiple target sites in amphibians, birds, fish, mice, and rats, resulting in effects on thyroid, ovarian, and androgen function /17,18,78,79/. Like other BFRs, one of the primary toxic effects of PBDEs is thought to be disruption of thyroid hormone homeostasis, and several mechanisms have been proposed-interference in the transport of T<sub>4</sub> via competitive binding to thyroid transport proteins (TTR) and thyroid hormone receptors; induction of thyroid hormone metabolic activity; and/or interference with the hypothalamuspituitary-thyroid axis /80/. The disruption of thyroid homeostasis during development is of special concern because small changes in maternal and fetal thyroid homeostasis cause neurologic impairments, including decreases in the IQ of offspring /17,18/.

Like other BFRs, many of the adverse health effects of PBDEs result from developmental exposure /9,17,18/. In rodent models, the toxic effects following prenatal or neonatal exposure include effects on liver enzymes /81,82/, endocrine disruption (altered thyroid hormone reproductive levels) /83/. damage /84-86/ immunotoxicity /87,88/, and neurotoxic effects /89,90/. Experiments conducted by Eriksson and co-workers in mice developmentally exposed either to penta- or higher BDEs /89-95/ and in rats exposed to BDE-209 /96/ during the period of rapid brain growth have shown neurotoxic effects, including an impairment of spontaneous behavior, cholinergic transmitter susceptibility, and habituation capability. The deficits in learning and memory persisted into adulthood and worsened with age. Rice et al. /97/ reported that neonatal exposure to decaBDE produces effects on behavioral performance in aging but not in younger mice, possibly as a result of increased impulsivity in older animals. An earlier study in neonatal mice /98/ found that decaBDE exposure resulted in developmental delays, changes in spontaneous locomotor activity, and a doserelated reduction in serum  $T_4$  concentrations. The results of that study suggest that the neurodevelopmental effects of PBDEs might be related to perturbations in thyroid hormone homeostasis in the neonate. In male rats, hepatocellular degeneration is a high-dose effect of decaBDE exposure /99/. The developmental effects of PBDEs are exacerbated by co-exposure to PCBs in rats /100/.

As endocrine disruptors of adipocyte metabolism, PBDEs can predispose animals to obesity /101/. Exposure to pentaBDE results in increased lipolysis and reduced insulin-stimulated metabolism in rat adipocytes—the hallmark features of obesity, insulin resistance, and type 2 diabetes. Certain PBDEs are also potent antiandrogens /102,103/, which may explain delays in puberty and effects on gonads.

DecaBDE is the only PBDE that has been tested for carcinogenicity. In two-year studies in rats and mice, decaBDE exposure caused liver and thyroid tumors /104/. The National Toxicology Program is currently conducting two-year studies on DE-71, a commercial pentaBDE mixture /105/.

Dosing studies using captive mink (Mustela vison) indicate that mink are more sensitive than rodents to the reproductive, endocrine-disrupting, and developmental effects of PBDEs /106/. The effects of environmentally relevant doses of DE-71 on mink reproductive performance and the development of offspring exposed perinatally and post-weaning were recently investigated /107/. Dietary PBDE concentrations that caused no effects on reproduction in rodents  $(2.5-\mu g g^{-1} DE-$ 71) resulted in complete reproductive failure in mink. Developmental effects in offspring were evident in 33-week-old juveniles, which were more sensitive to the effects than their respective dams. Juvenile thyroid hormone homeostasis was also much more sensitive to PBDE exposure in mink

than in rodents: a significant reduction of  $T_3$  was observed in all male and female mink, despite a compensatory increase of  $T_4$  in females /107/. Developmental immunotoxicity (increased splenic germinal center development and inci-dence of Bcell hyperplasia) was observed in ranch mink exposed to a high dose (10 µg g<sup>-1</sup>) of DE-71 in the diet /88,107/. Significant body weight reductions were found in mink fed 5 and 10 µg PBDE g<sup>-1</sup> /88/. The exposure doses of 5 and 10 µg PBDE g<sup>-1</sup> diet for 8 weeks affected several immunologic endpoints, including lymphocyte counts, in mink /88/. Dietary exposure of mink to PBDEs resulted in accumulation in the brain, demonstrating that PBDEs can cross the blood-brain barrier /107/.

3.1.2 Humans. Human internal and external exposure to PBDEs has been recently reviewed /9,47,108/. About 20% of exposure to PBDEs in Americans is estimated to derive from the diet, with the highest levels found in butter, seafood, and meat /109/. The remaining 80% of exposure is assumed to derive from the ingestion/inhalation of PBDE-contaminated dust /48/. The PBDE concentrations in the North American general population—mean ~30-40 ng  $g^{-1}$  lipid weight (lw) in serum—are 10 to 40-times higher than the concentrations reported for populations in Europe and other parts of the world /9,12,48,110-113/. The highest concentration of PBDEs (9630 ng  $g^{-1}$ lw) in human adipose tissue was reported in a sample collected from New York /110/ In the U.S., infants are exposed at higher levels than adults through the ingestion of breast milk and by the ingestion of dust due to their frequent hand-tomouth contact /114,115/. A significant positive correlation between PBDE concentrations in house dust and breast milk has been shown /49/. In California, populations have been shown to be disproportionately exposed to PBDEs, likely due to the state's unique fire regulation TB117 that has led to high usage of HFRs in furniture, mattresses, sleepwear, and baby products. In California, breast milk, serum, and house dust samples contain high concentrations of PBDEs

/76,116,117/. Serum PBDE levels in children are 2.5 times higher than those in similar-aged children across the U.S., 2-10 times higher than in U.S. adults, and 10-100 times higher than in similar aged children in Europe and Mexico /118/.

Numerous adverse effects have been associated with human exposure to PBDEs, including endocrine disruption, reproductive effects, diabetes, and effects on fetal/child somatic and neurodevelopment /9,17,119,120/. Increasing evidence suggests that PBDE exposure adversely affects the developing nervous system in children. In a recent study, exposure to pentaBDEs in umbilical cord blood was associated with substantial neurodevelopmental deficits /20/. Children in the highest 20% of the exposure distribution showed lower IQ performance scores (ranging from 5 to 8 points lower) at ages 1, 2, 3, 4, and 6. In Dutch children, prenatal exposure to pentaBDE and HBCDs was associated with significant adverse effects on motor, cognitive, and behavioral outcomes /121/. PentaBDE congeners appear to profoundly affect the development of fetal human neural progenitor cells via the endocrine disruption of cellular thyroid hormone signaling /122/. These studies are the first to provide biological plausibility for in vivo studies reporting behavioral and IQ deficits following developmental exposures.

Adverse human reproductive/developmental outcomes related to PBDE exposure have been recently reported. Harley et al. /19/ reported an association between PBDE exposure and reduced fertility in women from a predominantly Mexican-immigrant community in California. Increasing serum levels of pentaBDE were significantly associated with longer time to pregnancy. Prenatal PBDE exposure of the infants of these women was associated with low birth weight, altered cognitive behavior, and significantly reduced plasma levels of TSH /120/. A study by Wu et al. /123/ reported that elevated PBDE concentrations in umbilical cord blood were associated with adverse birth outcomes,

such as premature delivery, low birth weight, and stillbirth among the infants of pregnant women involved in e-waste recycling in Guiyu, China. Whereas most human tissues showed a pentaBDE 'signature' dominated by tetra-BDE-47, BDE-209 dominated the PBDE congener profiles in the Guiyu women. An earlier study reported that elevated levels of PBDEs in breast milk of pregnant Taiwanese women were significantly associated with adverse birth outcomes including weight, length, and chest circumference of their infants /124/. In both studies, the effects were observed at levels lower than the average PBDE levels in the adult U.S. population.

In a study of mother-son pairs from Denmark and Finland, elevated PBDE levels in breast milk correlated with cryptorchidism (undescended testicles) in the boys /125/. The PBDE levels associated with cryptorchidism were also positively correlated with serum luteinizing hormone (LH) concentrations in the infants, which suggested a possible compensatory mechanism to achieve normal testosterone levels and is consistent with the anti-androgenic effects of PBDEs observed in experimental animals. A pilot study conducted by Japanese researchers reported that elevated blood levels of BDE-153 correlated with decreased sperm count and decreased testes size /126/.

The importance of house dust as a major exposure route for PBDEs in humans has been highlighted /47,48,113/, and a recent study in the U.S. reported a relationship between altered hormone levels in men and PBDE levels in house dust /127/. The findings included significant inverse associations between PBDEs in house dust and serum concentrations of the free androgen index, LH, and follicle-stimulating hormone (FSH) and positive associations between PBDEs and sex-hormone binding globulin (SHBG) and free  $T_4$ .

Significant relationships between PBDEs and elevated thyroid hormone levels have been reported in other human studies. Turyk et al. /128/ reported an association between PBDEs and elevated T<sub>4</sub> levels and thyroglobulin antibodies in the blood of adult male consumers of Great Lakes sport fish. The effects were observed at PBDE levels comparable to those found in the general U.S. population and were independent of PCB exposure and sport fish consumption. A recent study of Inuit adults /129/ reported that plasma concentrations of BDE-47 were related to increasing total T<sub>3</sub> levels. Yuan et al. /130/ found an association between serum levels of PBDEs and elevated TSH in persons living near or working at an electronic waste dismantling site in southeast China. Elevated TSH levels may be a compensation for the reduction of circulating thyroid hormones and are also indicative of stress on the thyroid system.

As endocrine-disruptors, some PBDEs are reported to cause disturbances in glucose and lipid metabolism in adipose tissue of Sprague-Dawley rats, which is characteristic of metabolic obesity and type-2 diabetes /101/, but few studies have examined the relationships between PBDEs and diabetes in humans. Turyk et al. /128/ reported a non-significant association between PBDE exposure and diabetes in Great Lakes sport fish consumers with hypothyroid disease. A recent study in U.S. adults examined the association between diabetes and PBDEs /119/. Serum concentrations of the hexaBDE congener-153 were significantly related to metabolic obesity syndrome and diabetes prevalence at background concentrations, suggesting that PBDEs may contribute to diabetes in the general population.

The carcinogenicity of PBDEs has not been adequately addressed in animals or humans. A study by Hardell et al. /131/ reported an association between BDE-47 concentrations and an increased risk for non-Hodgkin's lymphoma (NHL). In the highest risk/highest exposure group, BDE-47 was also significantly correlated with elevated titers to Epstein Barr IgG, a human herpes virus that has been associated with certain subgroups of NHL. The incidence of thyroid cancer has been increasing in the U.S. during the past several decades, especially among women and in newborn babies (congenital hypothyroidism), and part of the observed increase in thyroid cancer rates is hypothesized to be related to the increasing population exposure to PBDEs and other thyroid hormone disrupting compounds /80,115/.

*3.1.3. Wildlife.* In North America, PBDE levels in wildlife are the highest in the world and are increasing /9,12,132-135/. In some areas, PBDEs are rivaling PCBs and organochlorine pesticides as the top contaminant in tissue /16/. Although the threshold levels for PBDE-related effects in wildlife are not understood, PBDE exposure at environmentally relevant levels has been associated with an array of adverse effects in numerous species /9/.

3.1.3.1. Fish. In fish, PBDE exposure may affect thyroid hormone homeostasis, sperm production, disease resistance, and neurodevelopment /9,136-138/. In juvenile lake trout (Salvelinus namaycush) exposed to 13 PBDE congeners at environmentally relevant levels, plasma T<sub>4</sub> levels were significantly reduced /138/. In male fathead minnows (Pimephales promelas), repeated oral exposure to BDE-47 reduced sperm production /139/. Low-dose embryonic exposure of killifish (Fundulus heteroclitis) to a pentaBDE mixture resulted in neurobehavioral effects and a subtle developmental asymmetry of tail curvature direction, with a J-shaped dose-response curve suggestive of thyroid hormone disruption /140/. Similarly, exposure of zebrafish (Danio rerio) embryos to high doses of BDE-47 resulted in developmental effects, including morphologic, cardiac, and neural deficits that impaired later survivorship in the fish larvae /141/. Juvenile zebrafish chronically exposed to ecologically relevant levels of BDE-47 exhibited altered locomotion behavior /137/. Dietary exposure of Chinook salmon (Oncorhynchus juvenile tshasytscha) to environmentally relevant levels of PBDEs increased susceptibility to pathogenic microorganisms /136/.

3.1.3.2 Birds. PBDEs are detected at high concentrations in birds of prey, such as peregrine falcons (Falco peregrinus) and common kestrels (F. tinnunculus), and studies have shown that PBDEs may exert DDT-like endocrine-disrupting and reproductive effects in several species. In captive American kestrels (F. sparverius), Fernie et al. /142/ reported decreased plasma T<sub>4</sub> and vitamin A levels, as well as indications of oxidative stress in kestrels dosed with environmentally relevant levels of DE-71, both in ovo and post-hatch. In a separate study, DE-71 exposure had a negative impact on the timing and frequency of courtship behaviors that are essential for successful reproduction /143/. In a follow-up experiment, exposure to DE-71 and unintentional exposure to  $\alpha$ -HBCD resulted in delayed egg laying, reduced egg size, eggshell thinning, and reduced fertility and reproductive success in kestrels /144/. Egg laying was delayed with increasing concentrations of BDEs-153, -154, -28, and -17, and multiple effects of DE-71 exposure on egg quality (egg size and mass) were observed. Delayed egg laying, thinner eggshells, and poorer fledgling success were associated with BDE-153, the dominant congener recently found in kestrels and peregrine falcons /145/, whereas eggshell thinning was consistently inversely associated with the majority of congeners in the DE-71 mixture, especially BDE-153, and -154, and -28, as well as  $\alpha$ -HBCD. Fernie et al. /144/ concluded that these changes in the reproductive success of captive kestrels, particularly eggshell thinning associated with reduced hatching success, may partially explain the decline of American kestrels across North America. McKernan et al. /146/ reported decreased pipping and hatching success in American kestrel embryos following the air cell injection of DE-71 at concentrations of 10 and 20  $\mu$ g g<sup>-1</sup>, suggesting that the observable effect level (LOEL) may be as low as 1800 ng  $g^{-1}$ ww (based on the uptake rate). Similarly,

Johansson et al. /145/ reported a negative relationship between **SPBDEs** and reproductive success in peregrine falcons from Sweden. PBDE concentrations in eggs were negatively related to the average number of young produced from individual breeding females over a 2-7 year period. Van den Steen et al. /147/ observed negative effects of PBDEs on reproductive performance in European starlings (Sturnus vulgaris) implanted with silastic tubes containing environmentally relevant concentrations of PBDEs. A recent field study in the U.S. /148/ reported a negative relationship between reproductive performance and PBDEs in eggs of wild ospreys (Pandion haliaetus) at two locations in the highly contaminated Columbia River valley of Oregon and Washington, and suggested that concentrations of ~1000 ng  $g^{-1}$  ww may reduce reproductive performance in ospreys. Many North American osprey populations have PBDE levels exceeding 1000 ng  $g^{-1}$  ww and thus may be at increased risk for contaminant-induced reproductive impairment.

3.1.3.4. Marine mammals. Marine mammals are long-lived, apex predators that can accumulate extremely high concentrations of PBDEs and other POPs through the marine food chain. While the main exposure route for adults is the consumption of contaminated fish, placental and lactation exposure is significant for young animals. Marine mammals from the California coast contain the highest reported PBDE levels in the world /9/. The highest concentrations on record were detected in blubber of adult male California sea lions (mean 55300 ng  $g^{-1}$  lw) /149/ and transient killer whales (Orcinus orca) (up to 12600 ng g<sup>-1</sup> lw), as well as in resident killer whales from the Puget Sound-Strait of Georgia Basin (mean 7500 and 6800 ng  $g^{-1}$  lw in females and males, respectively) /150,151/. On the U.S. Atlantic coast, relatively high PBDE concentrations (mean 3000-4000 ng g<sup>-1</sup> lw) were reported in young harbor seals (Phoca vitulina concolor) /152/ and in juvenile bottlenose

dolphins from the Charleston Harbor estuary, North Carolina (mean 6000-8000 ng  $g^{-1}$  lw) /153/. Adverse health effects in marine mammals coexposed to PBDEs and PCBs have been reported, including thyroid hormone alterations in gray seals (Halichoerus grypus) /154/ and harbor seals (Phoca vitulina) /155/, and thymic atrophy and splenic depletion in harbor porpoises (Phocoena phocoena) from the North and Baltic Seas /156/. A study of infectious diseases in California sea otters (Enhydra lutris) co-exposed to PBDEs and PCBs suggested possible synergistic interactions between these contaminant groups /157/. A recent study reported, however, that PBDEs alone significantly reduced the probability of first year survival in gray seals /158/.

#### 3.2 Tetrabromobisphenol A (TBBPA)

TBBPA, a cytotoxicant, immunotoxicant, and thyroid hormone agonist, has the potential to disrupt estrogen signaling /17,159/ TBBPA is toxic to primary hepatocytes, destroys mitochondria, and results in membrane dysfunction in liver cells and inhibition of a key mixed function oxidase enzyme (cytochrome P450 2C9) /160/. Studies of toxic effects using cell lines demonstrated that TBBPA interferes with cellular signaling pathways, reducing cell viability and proliferation /161/. TBBPA is also highly immunotoxic in vitro /162/ and inhibits T-cell activation by blocking the expression of CD25 proteins that are essential for the proliferation of activated T cells. Thus, TBBPA may have a profound effect on an organism's immunemediated defense against bacteria, viruses, and possibly cancer. TBBPA is also neurotoxic in rat brain cells, where it causes oxidative stress, inhibits dopamine uptake, and generates free radicals /163/. Recent in vivo studies have shown that neonatal TBBPA exposure causes hearing deficits in rat offspring /164/, including changes in hearing latency and hearing threshold that are similar to changes observed following developmental exposure to PCBs. Behavioral alterations were reported in perinatally exposed mice /165/.

TBBPA can act as an endocrine disruptor, and both estrogenic and androgenic effects have been reported. Hydroxylated TBBPA metabolites have been shown to inhibit estrogen sulfotransferase activity in vitro /166/, which could decrease estrogen clearance and result in elevated levels of circulating estrogens. Environmentally relevant TBBPA concentrations decreased reproductive success in zebra fish /167/ and inhibited estradiol metabolism in lake trout /168/.

Disruption of thyroid hormone homeostasis is proposed to be the primary toxic effect of TBBPA and many other BFRs. TBBPA has an even closer structural relation to thyroxin  $(T_4)$  than PCBs, and TBBPA toxicity to the thyroid might be related to its effects on the transport of T<sub>4</sub> in the blood. In vitro assays demonstrated that the binding affinity of TBBPA to human transthyretin (TTR) is greater than that of  $T_4$  (up to 10 times more potent than  $T_4$ ) /169,170/. TBBPA can act as a thyroid hormone agonist, antagonist, potentiator, or have no effect /169,172-174/. Rana rugosa tadpoles co-exposed to triiodothyronine (T<sub>3</sub>) and TBBPA exhibited of  $T_3$ -induced tail shortening, suppression indicating a thyroid hormone antagonist effect /172/. A reproductive developmental feeding study in rats reported an increase in T<sub>3</sub> in TBBPAexposed female rat offspring and a reduction in circulating total  $T_4$  in both genders /175/. The developmental effects also included increased testis and pituitary weight.

#### 3.3 Hexabromocyclododecane (HBCD)

Experimental evidence indicates that HBCD, the second most used flame retardant, exerts a range of endocrine disrupting and reproductive developmental effects in animals /10,17/. Although the acute toxic effects are low /176/, oral exposure to HBCD induces drugmetabolizing enzymes in rats and fish /177,178/ and can induce malignant transformation in mammalian cells by a non-mutagenic mechanism /179/ HBCD isomers are endocrine disruptors with anti-androgenic properties that inhibit aromatase and interact with steroid hormone receptors /169,180/. Like other BFRs, HBCDs may disrupt thyroid hormone homeostasis /176/, resulting in decreased levels of  $T_4$  and increased levels of thyroid stimulating hormone (TSH) /177,181-183/ and affect thyroid hormone receptor-mediated gene expression /184/.

Many effects of HBCDs occur during development. Low-dose reproductive developmental studies in rats have shown that HBCDs decrease bone density and retinoids, and enhance immune responses to sheep red blood cells /185/. Following neonatal exposure in rats, the developmental neurotoxic effects include aberrations in spontaneous behavior and learning, and memory deficits /186,187/. The HBCDs are neurotoxic to rat cerebellar granule cells /188/, inhibit the depolarization-evoked intracellular calcium and neurotransmitter release /189/, and alter the normal uptake of neurotransmitters in rat brain /190/. Lilienthal et al. /191/ reported that HBCD exposure caused hearing deficits in males and catalepsy (a dopamergic effect) in females. The effects differed from those observed after exposure to TBBPA or the pentaBDE-99.

The human health effects of HBCDs have not been studied. Although levels in humans are still relatively low, HBCD has the potential to bioaccumulate and persist in the environment. There is concern about the increasing levels of HBCD in wildlife and humans, especially in Asia /15/.

# 3.4 Short-Chain Chlorinated Paraffins (SCCPs)

SCCPs are recognized by the Stockholm Convention as highly toxic to aquatic organisms at low concentrations /70/. In rodent models, SCCPs are toxic to the liver and kidney, and thyroid gland, and carcinogenic in rats and mice of both genders /192,193/. SCCPs are also developmental toxins; studies have shown that pre- and postnatal exposure resulted in reduced fetal body weight, reduced pup body weight, and reduced pup survival at higher doses /194/. Although they exhibit low acute toxicity in humans, SCCPs are classified as carcinogens under Proposition 65 by the State of California /51/. The National Cancer Institute lists SCCPs as reasonably anticipated to be human carcinogens, based on sufficient experimental evidence /193/. The SCCPs are classified by the IARC as Group 2B—possibly carcinogenic to humans /195/. The potential for SCCPs to exert adverse impacts on children and other vulnerable populations is currently under review /7/.

# 3.5 PentaBDE Replacements: Firemaster 550<sup>®</sup> Components and Chlorinated Tris (TDCPP)

Although replacement flame retardants, such as Firemaster 550<sup>®</sup> and chlorinated Tris, are in high-volume use, few studies have been conducted in animals or humans on the health effects of these chemicals. Firemaster 550<sup>®</sup> components TBB and TBPH are genotoxic in fish, causing significant DNA damage (increased DNA strand breaks from liver cells) in orally exposed fish /196/. Triphenyl phosphate (TPP) is toxic to aquatic organisms including Daphnia /197/, rainbow trout, and fathead minnows /198/. Triaryl phosphate isopropylated is a reproductive/ developmental toxin at mid- to high doses in rats /198/. Histopathologic changes were observed in female reproductive organs and adrenals at all doses.

Studies have reported that chlorinated Tris (TDCPP) is mutagenic /32,33/ and carcinogenic in rats /33,34/. TDCPP is also absorbed by humans /199/. The U.S. Consumer Product Safety Commission (CPSC) considers TDCPP a probable human carcinogen and estimates a lifetime cancer risk from TDCPP-treated furniture foam is up to 300 cancer cases/million /33/. However, we should note that this risk assessment focused entirely on dermal exposure and did not take into account exposure resulting from the escape of TDCPP from

products into dust. The U.S. EPA considers TDCPP a moderate hazard for cancer and reproductive/developmental effects /200/.

A recent study showed that men living in homes with high amounts of the organophosphate (OP) flame retardants TPP and TDCPP in household dust had reduced sperm counts and altered levels of hormones related to fertility and thyroid function /201/. High levels of TPP in dust were associated with a substantial (19%) reduction of sperm concentrations and a 10% increase in prolactin levels. Increased prolactin is considered a marker of decreased neuroendocrine/ dopamine activity and may be associated with erectile dysfunction as well /202/. High levels of TDCPP in dust were associated with a 17% increase in prolactin and a 3% decline in free thyroid hormone levels. The possible synergistic or additive effects of the numerous flame retardant chemicals in use have not been studied in animals or humans.

# 4. BROMINATED FLAME RETARDANTS UNINTENTIONALLY PRODUCE BROMINATED DIOXINS AND FURANS

Brominated flame retardants, especially PBDEs, and PBBs, are a major source of toxic tetra- to octa-brominated dioxin and furan contamination /203-208/. Brominated dioxins and furans are unintentionally released during the entire life cycle of these flame retardants.

# 4.1 Environmental, Food, and Human Contamination

Brominated and mixed brominated-chlorinated dioxins and furans are major contaminants, both indoors and in the environment. Brominated furans have been found in house dust globally /22,207,209,210/. In Japan, brominated furans are the major contributors to dioxin-like toxicity in house dust and exceed the amount contributed by

chlorinated furans and dioxin-like PCBs /207, 208/. In the UK, brominated and brominatedchlorinated dioxins and furans contribute about 30% of the dioxin-like toxicity in food /211,212/. Brominated dioxins have been detected in human tissue /213-215/ and in biota /216,217/. A recent study of Swedish adipose tissue samples suggested that they contributed up to 14% of the total dioxin toxic equivalency (TEQ) /215/. Brominated dioxins also contribute to dioxin-like toxicity in human milk /214/, adding to the exposure of infants worldwide to chlorinated dioxins and furans and dioxin-like PCBs, which exceeds the WHO recommended tolerable daily intake by more than an order of magnitude /218/.

Workers involved in the production and recycling of BFRs are exposed to brominated dioxins and furans /219/. People living near primitive e-waste recycling facilities are also at high risk for exposure to HFRs and halogenated dioxins and furans /23,220,221/. Firefighters have elevated exposure to brominated and chlorinated dioxins and furans /222/, both during and while cleaning up after fires /26,223/. High levels are formed during accidental fires under uncontrolled combustion conditions in the presence of BFRs /204,224/. The significantly elevated rates of cancer reported in firefighters comprise four types that are potentially related to exposure to dioxins and furans-multiple myeloma, non-Hodgkin's lymphoma, prostate, and testicular cancer /25,26/.

#### 4.2 Toxicity of Brominated Dioxins and Furans

Brominated dioxins and furans have toxicities similar to their chlorinated counterparts in human cell lines and mammalian species /222,225-227/. Thymic atrophy, wasting of body mass, lethality, teraterogenesis, reproductive effects, chloracne, immunotoxicity, enzyme induction, decreases in  $T_4$  and vitamin A, and increased hepatic porphyrins have been observed in animal studies of both brominated and chlorinated dioxins and furans /203,222,227/. In vitro responses are similar, including enzyme induction, anti-estrogen activity in human breast cancer cells, and transformation of mouse macrophages into tumor cells /203/.

# **4.3 Formation and Release of Brominated Dioxins and Furans during the Life Cycle of Brominated Flame Retardants**

Halogenated dioxins are formed unintentionally during the production of halogenated aromatic compounds. Brominated dioxins and furans have been found as contaminants in such commercial BFRs as PBDEs, decabromobiphenyl, 1,2-bis(tribromophenoxy)ethane, TBBPA, and bromophenols /203,228/. Brominated dioxins and furans are also formed in the production of BFRretarded plastics in thermal processes like molding and extrusion /205,224,229/. For PBDEs, the levels of dioxin and furan contamination increase during the life span because of photolytic conversion, which can take place in plastic matrices /230/ or treated textiles /231/. The largest amounts are formed in the end-of-life stage during primitive recycling of e-waste /22,24,206/, secondary metal industry processes /232/, and during non-BAT (best available technology) incineration of e-waste /204,205/. The primitive recycling of thousands of tons of PBDEs contained in e-waste is estimated to release tons of brominated and brominated-chlorinated dioxin/ furans into the environment /206/. In open burning e-waste areas in China, the measured levels of these compounds in soil exceeded allowable soil standards for dioxin worldwide /24/. PBDEs were shown to be the major precursor chemicals for this severe contamination /206/. Similarly, in industrial countries. brominated dioxins and furans are released from uncontrolled burning of BFR-containing wastes and the resulting emissions contribute substantially to total dioxin-like toxicity /204,233/.

# 5. END-OF-LIFE CONSIDERATIONS FOR HALOGENATED FLAME RETARDED MATERIALS

The end-of-life management for products treated with PBDEs and other HFRs is critical /204,234/. The three main options are: (1) reuse/recycling, (2) incineration combustion, and (3) landfilling. Different management schemes are needed for different materials, such as flameretarded plastic in e-waste or cars, polyurethane foam in furniture or cars, and textiles.

# 5.1 Recycling of Brominated Flame-Retarded Materials

From an energy efficiency life cycle perspective, the preferred method for end-of-life treatment of flame-retarded materials is mechanical recycling because it reduces the need for new materials /204,234/. Toxicity and potential health effects also have to be considered, however /204,234/. Materials containing halogenated flame retardants and other toxic chemicals are often exported to developing and transition countries to be recycled, resulting in environmental and human contamination /21,23, 220,235-237/. Similarly, workers in industrial countries can be exposed to high levels of PBDEs and other toxics during the recycling of e-waste or polyurethane foam /204,234,238,239/.

Another critical drawback of recycling PBDEcontaining materials is the formation of brominated furans during the recycling operations such as extrusion and molding /205,229,240/. Recycled PBDE-containing plastics can be contaminated with brominated dioxins and furans, often exceeding allowable limits /204,241/. The chemical industry does not recommend the mechanical recycling of some of the brominecontaining plastic waste /241,242/.

Furthermore, some BFRs can degrade the mechanical properties of recycled engineering

plastics /243/. If the properties of recycled materials are not comparable to the original plastic, then the plastic will be 'downcycled' into less-demanding applications. Recent studies showing that PBDEs and other flame retardants are present in household goods /244/, videotape casings /245/, and children toys /246/ revealed that such downcycling is taking place without controlling BFR-contaminated plastic streams. Such practices lead to unnecessary human exposure to BFRs from recycled materials.

# 5.2 Combustion of Materials Containing Halogenated Flame Retardants

A large proportion of BFR materials are eventually burned. Depending on the quality of combustion, high levels of brominated dioxins and furans can be formed and released /205,247/. In particular, the open burning of e-waste in developing and transition countries release large amounts of halogenated dioxins and furans /206/. Brominated dioxins and furans are also emitted from open burning of municipal waste /233/ and from accidental fires in houses, cars and other transport /224/. Large amounts of e-waste, cars, and other products containing BFRs are treated in melting furnaces for recovery of metals. These operations can include incomplete combustion processes resulting in the emission of halogenated dioxins and furans and HFRs /232,248/.

Brominated flame retardants can be destroyed with high efficiency in Best Available Techniques (BAT) incinerators operated according best environmental practice (BEP) /205,247,249/. For BAT incineration, however, the costs for incinerated material are about \$100/ton, hence such facilities are too costly for developing and transition countries /250/. Even in BAT grate incinerators, elevated brominated dioxin/furan levels were found in the bottom ashes /251/, most probably due to particle matter falling through the grate not subjected to a complete combustion. The destruction of HFR materials in cement kilns and metal industry and associated releases needs further assessment.

# 5.3 Landfilling and Release of Halogenated Flame Retardants from Landfills

A large portion of the products treated with HFRs ends up in landfills. This practice is common in developing, transition, and industrial countries that lack adequate thermal waste treatment options. For example, substantial amounts of flameretarded waste are landfilled in California /252/ and in Australia, a country that has no waste incineration capacity. Brominated flame retardants leach from landfills to contaminate the environment /253-256/. Significant PBDE emissions in leachates have been detected from landfills in industrial countries /253,255,256/. In various regions of Canada, high concentrations of PBDEs were present in the soil adjacent to all landfills and dumpsites /253/. A mechanistic mass-balance model was developed to study the migration of PBDEs from waste streams to landfills and into the environment /257/. Recently, PBDE-contamination in ground-water has been reported at several South African landfill sites /254/.

With engineered landfills with bottom liners, leachates can be collected and treated to reduce the flow of contaminants to ground and surface water for some time /258/. Such treatments are expensive, however, and the resulting solids from the adsorption of pollutants need further treatment or deposition. Because of their persistence, PBDEs and other POPs will remain in landfills and leach into the environment for decades. Over these extended time frames, landfill engineering systems, including basal and capping liners, gas and leachate collection systems, will inevitably degrade and lose their ability to contain the contaminants /253,257,258/. Therefore, landfilling does not appear to be a sustainable solution for long-term containment of POP-containing waste.

All three above options for end-of-life treatments for HFR-containing materials result in environmental contamination and potential human exposure. The waste management of materials containing hazardous HFRs in current use must be globally addressed and significantly improved.

# 6. FLAMMABILITY STANDARDS AND THEIR IMPLEMENTATION

Flame retardants are primarily used to meet flammability standards, commonly developed by standards bodies such as the International Electro-Commission technical (IEC), International Organization for Standardization (ISO), Underwriters Laboratory (UL), International Codes Conference (ICC), American National Standards Institute (ANSI), and the American Society for Testing and Materials (ASTM). National, state, and local government agencies and bureaus such as the U.S. Consumer Product Safety Commission (CPSC), and the California Bureau of Electronic and Appliance Repair, Home Furnishings and Thermal Insulation (the Bureau) may include compliance with one or more of these standards as part of the regulatory requirements for manufacturers.

Fires are complex and can vary enormously. A material's performance, as required to meet a flammability standard, will depend on the design of the standard, including the source of ignition and the duration and location of a flame or heat source. In some cases, the individual components of an article, such as the foam and the fabric are tested separately. Other 'composite tests' are performed on a whole manufactured article. A piece of furniture meeting a particular standard can behave in different ways under varied circumstances. For example, fires may strike different surfaces with different results. Standards that are designed to prevent a small open flame from igniting uncovered foam may not reflect the flammability of a complete upholstered chair /259/.

# 6.1 California Home Furniture Standards: Technical Bulletins 117 and 116

California TB117, implemented in 1975, requires flexible polyurethane foam and other filling materials in furniture and juvenile products to withstand exposure to a small open flame for 12 seconds /260/. This standard is most economically and conveniently met by adding organohalogen flame retardant chemicals to the filling materials. Despite considerable research showing adverse health impacts from the halogenated chemicals commonly used to meet TB117 as described in Section 3, most national furniture manufacturers increasingly apply the standard for furniture sold across North America. For many juvenile products, such as nursing pillows, high chairs, strollers, and baby carriers, manufacturers make only one line of products and follow the California standard across the U.S. and Canada. Thus, TB117 is becoming a de facto national standard, with organohalogen flame retardants being found in many baby products containing polyurethane foam.

California Technical Bulletin 116 (TB116), the companion standard for fabric flammability, is a voluntary cigarette smolder test and rarely followed. In addition, TB117 requires that fabrics pass the Federal CS 191-53 flame-spread standard, a standard designed to remove the most dangerous flammable materials from the clothing market. According to some sources, this standard is so weak that tissue and newspaper can pass it /261/. As discussed in section 7.1, the lack of an effective fabric standard is one weakness of TB117.

# 6.2 California Technical Bulletin 133 (TB133) for Public Occupancies

TB133 is a flammability standard for the composite testing of seating furniture for use in high risk public occupancies in California /262/. In most applications, TB133 compliance is not required in public buildings with active sprinkler

systems. In these buildings, compliance with TB117 is required. TB133 is a composite test, meaning that individual furniture components cannot be tested independently of other materials used in the furniture's construction. Compliance with this open-flame standard is typically achieved in one of two ways: (1) by inserting a fireproof barrier fabric or batting (such as fiberglass or "Kevlar" based materials) between foam and fabric; or (2) with a combination of fireretarded upholstery fabric or inherently fireretardant wool fabric and foam specifically designed for high risk use. The only domestically produced foam that fits this criterion is made with a high level of solid powered melamine (up to 45% by weight) along with organohalogen flame retardants /263/. Because the TB133 test burns full-size products and requires that all component variations be tested, the standard is not practical for residential furniture.

#### 6.3 CPSC Staff Draft Furniture Standard

Smoldering ignition requirements for fabrics are also important as 90% or more of residential upholstered furniture fire deaths are caused by cigarette ignition /264/. In February 2008, the U.S. CPSC replaced a draft small open flame test standard for furniture foam (similar to California's TB117) with a draft 'smolder test' (or cigarette ignition resistance) standard for furniture fabric. This draft standard can be met with smolder-resistant cover fabrics or interior fire-resistant barriers rather than chemicals.

In a statement on the 2008 Notice of Proposed Rulemaking the CPSC, Commissioner Nancy Nord said the new standard would address furniture fires without requiring the use of fireretardant chemicals /265/. This CPSC draft standard has been moving through the development process since 2008. If proposed and implemented, this standard, which regulates fabric flammability rather than foam flammability, could preempt California TB117 and greatly reduce the use of flame retardants in furniture and baby products across North America.

# 6.4 CPSC Mattress Standard 16 CFR 1633

CPSC standard 16 CFR 1633 is a severe federal flammability standard for mattresses, implemented in 2007 /266/. The standard is commonly met with a barrier technology rather than the addition of flame retardants to foam. Typical barrier technologies include the use of ignition resistant fiber batting and/or the use of an ignition resistant fabric beneath the cover material.

During flammability testing, the vertical surface of the mattress is subjected to 50 seconds of intense flame exposure from large propane burners and the horizontal surface to 70 seconds. The standard requires that: (1) During the next 30 minutes, the peak rate of heat release for the mattress set must not exceed 200 kilowatts, and (2) the total heat release must not exceed 15 MJ during the first 10 minutes of the test. The barrier materials used by manufacturers to achieve compliance are primarily inherently combustion resistant polymeric fibers or boric acid-treated cotton. According to the polyurethane foam industry, flame retardant chemicals are not usually used in mattress foams in the U.S. Were barriers not used, achieving the level of flammability required by the standard would lead to very high levels of foam fire retardants, which could be expensive and could cause unacceptable characteristics in the mattress foam.

#### 6.5 Standards for Electronics Enclosures

The current rigorous standards governing the safe internal functioning of electronic equipment prevent fires, electric shock, and other harm. Recently proposed 'candle' standards would have mandated that the outer housings of consumer electronic products be resistant to external ignition from a small open flame. Such requirements could result in the addition of up to 30% by weight of organohalogen, antimony, or other flame retarding chemicals to the housings /267/.

For example, IEC-Standard 62368 AudioVideo, Information and Communication Technology Equipment – Safety Requirements developed by the Electrotechnical International Commission's (IEC) TC108 included such a candle flame requirement. The standard was voted down in 2008 by a majority of delegates from 31 countries, based on a lack of proven fire safety benefit, as well as health, environmental, and other concerns. Several other similar proposed candle flammability standards from the IEC, Underwriters Laboratory (UL) and the Canadian Standards Association (CSA) were also voted down in 2008. Nonetheless, a candle flame ignition requirement for television housings in the EU (CENELEC EN 60065) passed in 2009.

#### 6.6 Building/Insulation Flammability Standards

Polystyrene, polyisocyanurate, and polyurethane are insulation materials that increase energy efficiency and whose use in buildings, especially energy-efficient buildings, is growing rapidly. The ASTM International and the National Fire Protection Association (NFPA) set flammability standards for the ignition, burning, and combustion characteristics of insulation and other building materials. Chapter 26 of the Uniform Building Code 2603.3 (see test ASTM E 84 in section 1.5) states that foam plastic insulation shall have a flame-spread index of 75 or less and a smoke-developed index of 450 or less. These flammability standards are instrumental in the establishment of building codes, insurance requirements, and other fire regulations for building materials.

Flame retardant chemicals are added to insulation materials to meet such building codes. Polystyrene insulation in the U.S. is always treated with HBCD. Halogenated chemicals, such as 1-Bromopropane, Tris(1-chloro-2-propyl) phosphate (TCPP), and other halogenated phosphate esters are often used with polyurethane and polyisocyanurate (polyiso) insulation. HBCD is a persistent organic pollutant, and the other organohalogens used with insulation have known toxic properties or lack adequate health data. The use of energy efficient insulation materials, such as polystyrene and polyurethane, treated with organohalogens, means that energy efficient 'green' buildings can contain toxic chemicals.

#### 6.7 Motor Vehicle Standards

The U.S. Federal Motor Vehicle Safety Standard (FMVSS 302), established in 1972, is an international flammability standard for the occupant compartments of motor vehicles. According to the National Highway Traffic Safety Administration, the purpose of the standard is to reduce deaths and injuries to motor vehicle occupants caused by vehicle fires, especially those from matches or cigarettes. Essentially the same test is embodied in ISO 3795, BS AU 169 [United Kingdom (U.K.)], ST 18-502 (France), DIN 75200 (Germany), JIS D 1201 (Japan), SAE J369 (automotive industry) and, dealing with plastics flammability, ASTM D 5132.

Studies of brominated flame-retardant levels of cars have indicated the presence of PBDEs, TBBPA, and HBCD in air and dust within the cabins and trunks in the U.K. /268/ and in Boston, Massachusetts in the U.S. /269/ where extraordinarily high levels of chlorinated tris or TDCP were also observed. Despite the use of halogenated flame retardants, motor vehicle flammability remains a serious problem /268/.

# 7. FIRE SAFETY BENEFITS OF HALOGENATED FLAME RETARDANTS IN CONSUMER PRODUCTS

Flame retardants are used in a wide variety of products and assumed to provide a fire safety

benefit. As will be discussed below, this benefit has not been demonstrated for small open flame flammability standards for home furniture, baby products, and electronic enclosures, and some uses of building insulation.

#### 7.1 Home Furniture (Technical Bulletin 117)

The California flammability standard TB117 has led to the use of pentaBDE and other organohalogen flame retardants in consumer products for more than 30 years. Yet, whether this standard has been effective in preventing fires and fire deaths is not certain. An analysis of fire data from 1980 to 2005 by the NFPA shows that the rate of reduction of fire deaths in California is similar to that of seven other large population states that do not have a furniture flammability standard (Table 1). NFPA data comparing California with the entire U.S. does not show a greater reduction in the rate of fire deaths in California (Figure 3) between 1980 and 2005. According to the NFPA, U.S. fire data are not detailed or complete enough whether adding flame-retardant to show chemicals to furniture foam in California since1980 has made a measurable difference in fire deaths in that state /270/. This report could be contrasted with an NFPA press release estimating that if fire safe cigarettes had been required 20 years earlier

**Table 1.** California's decline in fire death rate from 1980-1984 to 2000-2004 was similar to that of the other seven largest states in the U.S., which do not have fire safety regulations for furniture /287/

State	% Reduction	
California	40	
Georgia	36	
Illinois	45	
Michigan	38	
New York	48	
Ohio	41	
Pennsylvania	41	
Texas	37	

15,000 lives would have been saved /271/.

Laboratory research on TB117 supports this lack of measurable fire safety benefit. A study at the National Bureau of Standards in 1983 showed that following ignition, the important fire hazard indicators (peak heat release rate and the time to peak) were the same in TB117-compliant furniture where the foam was treated with chemical flame retardants and in non-treated furniture /272/. A small flame was able to ignite both regular furniture and furniture meeting the TB117 standard—once ignited, the fire hazard was essentially identical for both types /273/.

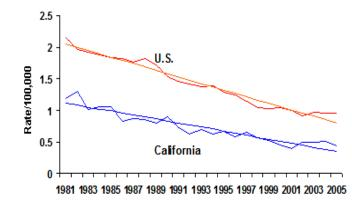


Fig. 3: Residential fire and flame death rates in the U.S. and California 1981-2005. Trend data and linear regression lines are shown /299/. Prepared by California Department of Public Health, EPIC Branch

A 1995 report from the Proceedings of the Polyurethane Foam Association provides further evidence that TB117 does not improve fire safety. Small open flame and cigarette ignition tests were performed separately on 15 fabrics covering TB117 type polyurethane foam, conventional polyurethane foam, and polyester fiber wrap between the fabric cover and the foam cores. The study found no improvement in ignition or flame spread from a small open flame or cigarette ignition propensity using TB117-compliant foam /274/.

Furthermore, CPSC research demonstrates that these types of small scale fire testing do not accurately predict large scale fire behavior. These researchers reported that "*The component tests in TB117 did not satisfactorily predict composite ignition behavior. Fabrics and fillings that comply with TB117 often ignited when tested as finished chairs. TB117 would not, if federally mandated, ensure a substantial reduction in the risk of small open flame ignition of finished articles of furniture*" /275/.

Ignition and fire-growth tests in the Babrauskas et al. /276/ study in 1988 provide the basis for a frequently quoted statement that flame retarded materials offer a 15-fold greater escape time for occupants during a fire. The Babrauskas study, however, did not examine any TB117 foam but rather only formulations of much higher percentage of added flame retardant chemicals than used to meet TB117. Furthermore, the room tests were fully-furnished rooms in which numerous combustibles were burned and not tests of upholstered furniture items alone. An earlier study by Babrauskas /273/ found the time-to-peak results for non-flame retarded and TB117 foams were identical, to within the data scatter of the apparatus.

Based on his research discussed above, Babrauskas /277/ concluded that TB117 is an ineffective test that does not accomplish its intended purpose of averting furniture ignitions from small flaming sources. The cumulative result of research discussed above is that TB117 does not appear to increase fire safety. This outcome is not unexpected because in a fire, the fabric will ignite first, exposing the foam to a large flame. Because it is designed to resist small flames, TB117 does not prevent foam ignition from larger flames. A more effective flammability standard would address the flammability of the covering material and/or the structure of the upholstered furniture as opposed to considering only the impact of a small flame on the interior foam.

# 7.2 Standards for Electronic Enclosures

Proposals for flammability standards for plastic around television (TV) and other housings electronic equipment often cite papers by Simonson and colleagues /278-280/ showing a large fire-safety benefit from the use of flame retardant chemicals in TV enclosures. The Simonson model in these papers consists of a lifecycle study comparing TV sets with and without flame retardants. The model compares emissions from TV production, flame retardant production, and TV incineration, but does not include health or environmental effects of the chemical flame retardants themselves. For example, the model considers the chemicals emitted when a TV burns, but is limited to carbon dioxide, polycyclic aromatic hydrocarbons, dioxins, and furans. The model does not consider the effects of exposures that are due to the migration of flame retardants, such as decaBDE or HBCD, from the plastic TV enclosures into household dust, humans, animals, water, and the food chain /46,210/. In view of the recent significant increase in knowledge about the health and ecologic effects of flame retardants (Section 3), the Simonson model would benefit from considering other inputs across the life cycle of the products. These effects would include health exposures effects from occurring during manufacturing and use of the product, as well as toxicity to humans and the environment during and after disposal.

Estimate	TV fires/million	Ignition Source	Reference
Europe - Simonson <sup>a</sup>	165	100 internal, 65 external	/274/
U.S. – Simonson <sup>b</sup>	13	internal, external	/275/
Europe - DTI <sup>c</sup>	18.2	12.2 internal, 6, external	/279/

**Table 2.** Annual estimated TV fires per million TVs in the U.S. and Europe that breach the TV enclosure

<sup>a</sup> Based on 8 reported TV fires in a Stockholm suburb in 1994; <sup>b</sup> NFPA National 1990-1994 data based on fire department surveys and fire incident data from the U.S. Fire Administration; <sup>c</sup> UK Department of Trade and Industry (DTI) 1996 report based on fire brigade data and a review of fire statistics across Europe

As detailed in Table 2, the Simonson model also uses dissimilar data sources for comparing the annual fire rates in TV enclosures without flame retardants (Europe) and to those with flame retardants (U.S.). For Europe, the model input extrapolates from eight TV fire incidents during 1994 in one suburb of Stockholm, Sweden to an estimate of 165 TV fires per million TVs annually across all of Europe /278,279/. The 1994 in-depth review used a broad definition of a TV fire, which included very small fires. A detailed critique of extrapolating from such a small, unrepresentative sample to fire data for all of Europe has been previously published /281/.

Annual U.S. TV fire data as reported by the NFPA was based on fire-department surveys and fire- incident data from the U.S. Fire Administration from across the country /282/. The data were normalized to 13 TV fires per million TV sets, from both internal and external ignition /279/. The Simonson model then assumed that only a fraction of the U.S. TV fires reported by the NFPA were due to internal ignition and restricted further analysis to only the internal ignition fires (reducing the number of annual U.S. fires from 13 TV fires per million TVs to 5 TV fires per million TVs) /279,280/. In contrast, the model does not restrict European TV fires to internal ignition fires. The dissimilar data sources are based on different definitions and sizes of TV fires, potentially leading to an unrealistically high estimate for European television fires and a correspondingly low one for the U.S.

By comparison, a U.K. Department of Trade

and Industry (DTI) review of fire brigade data from across Europe found 12.2 European TV fires per million TVs by internal ignition plus 6 TV fires per million TVs by external ignition /283/. The Simonson estimate, based on data from one Stockholm suburb, gives results an order of magnitude higher than European fire brigade data, which are more representative and comparable to the U.S. data reported by the NFPA (Table 2).

The DTI review suggests a similar rate of TV fire incidents in Europe, where flame retardant chemicals have not been used, as that in the U.S., where TV enclosures contain decaBDE and other flame retardants.

The end-of-life emissions calculations in the Simonson model also used different inputs and methodologies for the U.S. and Europe. The model assumes that all disassembled TV enclosures will be incinerated, which overestimates the extent of incineration of European TVs. The non-treated plastics in European TVs can be reused repeatedly without degradation and account for 87% of electronics plastics /243/. Plastic recycled enclosures manufactured with flame retardants (U.S. TVs) are not recommended for recycling, as combining flame-retardant-containing recycled plastics with new product in manufacturing can result in dioxin and furan concentrations in the plastic enclosures above legal limits /242/. The model underestimates incineration emissions by assuming that 100% of incinerated plastic enclosures are used for energy recovery. In Europe and the U.S., only a small percentage of plastic waste (31% in Europe, 14% in the U.S.) is incinerated with energy recovery /284/. Also not accounted for in the model are the emissions from uncontrolled incineration, such as landfill fires or open pit burning of plastic waste after disassembly. Such unregulated incineration of TVs treated with flame retardants emits toxic brominated dioxins and furans into the environment.

Conducting life-cycle analyses to evaluate the benefits and risks of adding flame retardants to plastic enclosures can provide useful information to policy makers. As described above, however, the Simonson analysis would benefit from incorporating public health and environmental impacts of commonly used flame retardant chemicals as well as using comparable data sources for the model inputs and end-of-life pollution related to disposal.

#### 7.3 Building/Insulation Flammability Standards

Insulation materials containing halogenated flame retardants can add to the toxicity of a building. The toxicity could be reduced by the use of such nonflammable materials as mineral or glass wool or by stopping the use of flame retardant chemicals in insulation materials in situations when no fire hazard exists. This includes insulation between building foundations and the soil, and between two outer wall layers of concrete. In these situations, despite the lack of fire danger, all polystyrene insulation is treated with HBCD. Having two well-labeled varieties of polystyrene, one that is flame retarded and one that is not, would reduce the use of HBCD for applications for which no fire hazard exists.

# 7.4 Effect of Halogenated Flame Retardants on Fire Effluent Toxicity

Most fire deaths and most fire injuries result from the inhalation of fire effluents, such as carbon monoxide, irritant gases, and soot /285/. Although the incorporation of halogenated flame retardants may reduce the ignitability and heat release of a material, this practice can also increases the yield of such toxic fire effluents during combustion /286,287/.

Halogenated flame retardants act by replacing the most reactive hydrogen (H $\cdot$ ) and hydroxyl (H $\cdot$ ) free radicals in a flame with more stable chlorine (Cl $\cdot$ ) or bromine (Br $\cdot$ ) free radicals. The OH $\cdot$ radical, however, is required for the conversion of carbon monoxide to carbon dioxide.

$$CO + OH \rightarrow CO_2 + H \rightarrow$$

In the presence of brominated or chlorinated flame retardants, this reaction is prevented, resulting in more carbon monoxide (CO) /288/. Thus, the same flame retardant action that reduces heat release is also responsible for much higher yields of CO. In addition, the flame-quenching action of Br• and Cl• radicals prevents the oxidation of other like hydrocarbons and aldehydes to carbon dioxide (CO<sub>2</sub>) and water, and significantly increases the smoke yield. Increased CO, incapacitating irritants, and smoke hinder an escape from the fire.

Fire effluents from the combustion of materials containing halogenated flame retardants will be more toxic for three reasons:

- 1. The effluents will contain more carbon monoxide.
- 2. The effluents will contain powerful irritant acid gases (hydrogen chloride or hydrogen bromide).
- The effluents will contain a cocktail of respiratory irritants comprising unburned and partially burned hydrocarbons, resulting from stopping the burning process midway.

In addition, as discussed, combustion of organohalogen compounds leads to the formation of brominated and chlorinated dioxins and furans.

When flame retardants are present, the reduced risk from increased time to ignition and reduced heat release rate during a fire should be balanced against the increased hazard from CO, irritant gases, and particulates like soot or smoke particles.

# 8. SAFER ALTERNATIVES TO CHEMICAL FLAME RETARDANTS

Reducing the sources of ignition can prevent fires without adding potentially hazardous chemicals to consumer products. A 60% decrease in fire deaths in the U.S. since 1980 parallels the decrease in per capita cigarette consumption /289,290/. An increased enforcement of improved building, fire, and electrical codes and increased use of smoke detectors and sprinkler systems in new construction have contributed to an increase in fire safety. An estimated 65% of reported home fire deaths in 2000-2004 resulted from fires in homes without working smoke alarms /291/.

#### 8.1 Fire-Safe Cigarettes

The leading cause of fire fatalities in the U.S. is cigarette smoking. A large majority of residential fire deaths in which upholstered furniture was the first item ignited are caused by cigarette ignition /292/. Between 1980 and 2005, smoking-related fire deaths in the U.S. have declined from 2,000 to 800 annually /264/. The most recent data show a continued decline to 720 deaths in 2007 /292/. The reduction of smoking, through a combination of education, taxation, and location restriction policies has proven the single most effective fire safety strategy.

Smoking rates in the U.S. had declined to 21% by 2004. The recent passage in all 50 states of legislation requiring the manufacture and sale of reduced ignition propensity (RIP) or 'fire-safe' cigarettes /293/, should further reduce fire deaths. The ASTM E2187-09 test method for measuring the ignition propensity of cigarettes is referenced in laws of all 50 states. Many such laws are just beginning to be implemented. Fire-safe cigarettes contain internal 'speed bumps' of thicker paper that block the flow of oxygen to the rest of a lit cigarette is accidentally dropped on an ignitable

surface (for example, a couch or mattress), a firesafe cigarette will normally extinguish itself in a few minutes when it reaches a speed bump of thicker paper, rather than smoldering for as long as 45 minutes and potentially starting a fire. Fire-safe cigarettes should reduce the potential benefit of flame retardants in furniture and other products.

# 8.2 Fire-Safe Candles

New voluntary safety standards for fire-safe candles have been adopted by the candle industries in the U.S. /294,295/. Research leading to these standards was initiated after U.S. candle consumption increased 350% from 1990 to 1998. Although candle-related fire injuries and deaths increased at much slower rates of 13% and 42%, respectively, improving candle fire safety became a joint objective of the candle industry and the CPSC.

The ASTM standards were developed to address candle fire safety issues based on research on the root causes of candle fires. The Society developed candle manufacturing standards for labeling about candle hazards, glass container material requirements to eliminate shattering due to candle heat, and improved candle design to minimize the four major causes of candle fires (excessive flame height, secondary ignition, end of useful life, and stability). Complying with these standards requires a manufacturer to produce candles (a) with warning labels, (b) with a maximum wick length, (c) without combustible decorative materials, (d) that will self-extinguish without incident when they have burned down, and (e) that will be proportioned not to tip over easily.

Ninety percent of U.S. candle manufacturers have pledged to comply with these standards. The ASTM is working with importers to ensure that these safety specifications are also met by imported candles. As a result, the ASTM estimates that the majority of all candles sold in the U.S. are in compliance with these fire safety standards. In Europe, a committee for standardization (CEN) task force for candles in Europe is similarly defining standards and working with European candle producers to improve safety. The implementation of these standards should reduce candle fire injuries and deaths.

#### 8.3 Alternate Designs and Materials

Design alternatives. such as making components of metal, glass, or ceramics instead of plastics, can reduce flammability without chemicals /36/. Fire-retardant barriers, usually made of polymeric materials like those used in mattresses, could be investigated for use around foam in furniture and juvenile products. Avoiding low density polyurethane foam, which is relatively flammable, will reduce the fire hazard from a small open flame. High-density foam and other filling materials such as polyester (which melts rather than flames) can sometimes meet TB117 without the addition of chemicals.

A discussion of the use of flame retardant chemicals in TV enclosures provides an example in which changes in technology have reduced flammability and the need for flame retardants. Such chemicals were first added to TV enclosures in the mid-1970s to meet UL 1410, which protected against internally-initiated fires /296/. The likelihood of such fires was far greater at that time with the very high voltages required by early cathode ray tube technology. Today's technology eliminates this hazard. High voltages are now contained in the ballast of fluorescent lamps that backlight the LCD display /297/ or within the individual cells of a plasma display /298/. The voltages are so low that arcing is not a potential hazard.

This new technology also eliminates such hazards as internal heat sources like the tube filaments, rectification and plate voltages that could reach as high as several hundred volts, and related high currents that were required in the printed circuit boards to deliver (particularly) filament power. The benefits and costs of UL1410 could be revisited by evaluating the fire hazard from current TV technology, as well as the impact of the chemicals and materials used to meet this standard.

# 8.4 Safer Replacement Chemical Flame Retardants

Green chemistry-the design and use of safer materials and processes with minimal adverse impact on human health and the environmentshould be used to design a new generation of alternative flame retardant chemicals that are not based on bromine or chlorine. Currently, several halogen-free compounds have been shown to be effective flame retardants, and almost all production polymers (such as nylon, polypropylene, polyester, or polyurethane) have halogen-free formulations that will meet current fire safety standards. The alternatives include mineral fillers, which absorb heat and give off water, such as aluminum trihydrate (ATH); low melting glasses and ceramics, which seal the surface from the flame; char promoters that protect the surfaces by the formation of a carbonaceous laver; and intumescent coatings, which swell to form a barrier some distance from the polymer surface.

Reactive flame retardants that are bonded to the substrate are safer substitutes than additive chemicals that are not bonded and can migrate out into the environment. Tetrabromobisphenol A, the most commonly used flame retardant, is found bonded to the substrate inside electronics to protect against internal fires. The use of reactive TBBPA inside electronics should present a lower health and environmental hazard than TBBPA used as an additive flame retardant in the plastic housing of electronics. Still, brominated dioxins and furans are produced upon combustion of electronics containing TBPPA. A life cycle approach should be used in evaluating replacement chemicals.

# 9. DISCUSSION: POLICY IMPLICATIONS AND SUGGESTIONS

Since the introduction of halogenated flame retardants in the 1970s, many hundreds of peerreviewed scientific papers have documented the environmental persistence and toxicity of these compounds in animals and humans. After decades of high-volume use, pounds of halogenated flame retardants can be found in consumer products inside a typical home, school, or office. These semi-volatile chemicals leach out of products into dust, which is a major exposure route for humans and animals /48/.

All 21 chemicals banned by the Stockholm Convention are organohalogens, and several are halogenated flame retardants or their degradation products. In the U.S., human levels of the banned flame retardant pentaBDE are approaching those that are known to cause harm in animals /85/. Of great concern is the increasing number of studies finding adverse health impacts associated with exposure, such as reduced IQ scores in children and increased time to conception in humans. Of further concern is the lack of necessary health information on PBDE replacements to determine if they are an improvement.

The fire safety benefit of using halogenated chemicals has not been well documented. Currently, fire deaths are decreasing. One could argue that the use of halogenated flame retardants in consumer products is contributing to this decrease; yet, no data exist to demonstrate a fire safety benefit from incorporating these chemicals. For example, according to NFPA data, states without a furniture flammability requirement show a similar decrease in fire deaths as that of California, which uniquely follows TB117 /291/. More likely is that the decrease in smoking, the increased use of smoke detectors and sprinklers, improved electrical product safety standards, a decrease in open fires and other lifestyle changes have been the major contributors to reduced fire deaths across the U.S.

When flammability regulations for consumer products were originally introduced in the 1970s, the health and environmental impacts of the chemicals being used to meet them were not wellknown or considered. Nevertheless, the use of these chemicals increased 50% between 2005 and 2008 /3/, despite a growing knowledge of the adverse impacts of halogenated flame retardants on health and the environment. Alternative methods for achieving fire safety without the use of organohalogen flame retardants are available for most applications and should be considered when drafting new flammability standards.

# 9.1 Reevaluating California TB117 to Maintain Fire Safety while Reducing the Use of Halogenated Flame Retardants

After 35 years, California TB117 has not been proven to have increased fire safety. As previously discussed, however, pentaBDE and other flame retardants used to meet the standard are toxic and/or global pollutants. Thus, TB117 should be revised to consider the health and environmental impacts of the chemicals used to meet it. Furniture design, smolder resistant fabric, denser foam, and fire resistant barriers around the foam can all contribute to increasing fire safety with reduced toxicity. A revised TB117 could be modeled after the CPSC staff draft furniture standard for fabric, which maintains fire safety without the use of flame retardants in polyurethane foam /265/.

# 9.2 Reconsideration of Small Open-Flame Requirements for TV Sets in the EU and the U.S.

A new EU standard for small open-flame requirements for TVs enclosures (CENELEC EN 60065) and the current U.S. standard (UL60065) are met with flame retardant chemicals at levels up to 30% by weight. These standards should be evaluated for their fire safety benefit as well as

their effects on health, environment, and recycling.

Currently, in the U.S., TV sets are required to have fire-retardant enclosures due to internally initiated ignition threats rather than externally initiated ignition threats. After the earlier transition from vacuum tube to solid state technology occurred, cathode ray tube TVs are becoming nearly extinct and are being replaced by LCD panel and plasma display-based technology. The new technology has resulted in reduced and contained high voltage, lower power, and shallower products. New TV sets cannot function as shelves, nor can materials such as candles easily be placed to lean against them. The set can also be wall-mounted, further reducing an already low potential for candle ignition. Television manufacturers could further redesign their products to eliminate the use of fire retardants in the enclosures without compromising fire safety.

# 9.3 Production of Two Kinds of Polystyrene, With and Without Added HBCD

One option for reducing the use of HBCDtreated polystyrene would be to remove the flame retardant for applications in which it is not needed. Currently, all polystyrene sold as building insulation carries at least a Class B designation for flame-spread and smoke development. This required classification is for above-grade applications, and many believe that the Class B a universal requirement. category is The Code International Residential and the International Building Code, however, appear to exempt foam insulation that will be separated from the building interior by at least one inch (25 mm) of masonry or concrete /299/. In belowgrade, exterior applications, foam insulation may also be exempt from flammability standards. Manufacturers could offer non-treated polystyrene insulation for such below-grade installations. Polystyrene without flame retardants should cost less, but would require labeling and

care, so that the two sorts of polystyrene could be used appropriately. If building codes do not currently allow this exception, a reduced use of HBCD should be proposed. New, safer flame retardants should be developed for use with polystyrene as well as less flammable alternatives to plastic insulation materials.

# 9.4 Life Cycle Analysis before Using Flame Retardants

Given the documented adverse health effects of halogenated flame retardants in consumer products, the authors believe that independent researchers at institutions such as the NAS, NIST, CPSC and/or universities should perform in-depth analyses of the fire safety benefits from the use of flame retardants, as well as the health and environmental costs. A life-cycle approach should be used, with emphasis on end-of-life issues, including the health and safety of workers, those living near chemical production facilities, and the general population, as well as ecological effects.

For example, new small open-flame and candle-ignition standards for electronic housings continue to be proposed despite an undocumented fire safety benefit. If implemented, such standards could result in the addition of large volumes of flame retarding chemicals to the plastic enclosures of electronics worldwide each year, thereby making recycling more difficult and expensive. A detailed life-cycle analysis of the impact of such candle standards should be conducted with significant input from the health and environmental effects communities, as well as the fire and combustion communities. This life-cycle analysis could determine the overall impact of the proposed standard to the entire envelope of materials and systems. In addition, such an analysis could foster communications among the health, environment, and fire safety communities and could serve as a platform for additional input from labor unions, occupational health organizations, water quality, and other environmental and community bodies.

# **9.5 Reducing Exposure, Legacy Problems, and Product End-of-Life for Flame Retardants**

PentaBDE and octaBDE have not been produced in the U.S. since 2004, yet millions of pounds of these and other toxic or untested flame retardants mixed with foam and plastic are in consumer products. These flame retardants are semi-volatile and escape from products into dust. Hand washing, vacuuming with a HEPA filter, and wet mopping should reduce individual exposure to dust and the flame retardants it contains. Further research is needed on pathways of exposure and the effectiveness of dust reduction strategies.

The three current main end-of-life options for halogenated flame retardants mixed with foam or plastic are all problematic because: (a) combustion can create dioxins and furans; (b) the chemicals can leach from landfills into the environment and end up in the food supply; and (c) recycling can contaminate the non-flame retarded plastic stream with the chemicals and their combustion products. PBDE-containing products will remain a reservoir for releases for many years to come. According to the furniture industry, the average lifetime for foam-containing household furniture is 30 years, suggesting that only a fraction of the total PBDEs used in furniture has reached the outdoor environment. The indoor reservoir of PBDEs has been termed an environmental "time bomb" /300/. One prediction is that the main exposure route for humans will eventually shift from the indoor environment to the food supply /300/.

As pentaBDE-treated furniture continues to be replaced and the older, used furniture is purchased by low-income households, PBDE exposure could become an environmental justice issue. Already one study found that girls of color had higher PBDE levels than Caucasian girls /301/. Research is urgently needed to determine responsible methods of identifying and disposing of products containing PBDEs and other halogenated flame retardants.

#### 9.6 Chemical Regulation

Several flame retardant chemicals have been produced and used with high levels of human exposure before evaluations of their health and environmental impact have been conducted. As the literature has grown on the adverse impact of such chemicals, a more systematic approach to their testing and regulation is needed. Such a policy is being initiated in Europe through the Registration, Evaluation, and Authorization of Chemicals initiative, or REACH. Current U.S. Congressional efforts, supported by a wide variety of non-government organizations (NGOs), users of chemicals, and other stakeholders to revise the Toxic Substance and Control Act (TSCA) should contribute to a sound and comprehensive U.S. chemicals policy. This policy could include provisions such as the following:

- Health and environmental data required before the use of chemicals;
- Disclosure and labeling of which chemicals are in products;
- Questioning replacement chemicals that are nearly identical to regulated toxics;
- Life-cycle analyses, including the impact on workers and the environment of chemical production, as well as end-of-life leaching and combustion products;
- Persistent, bioaccumulative, and/or toxic chemicals with high potential for human exposure, such as flame retardants in consumer products, should be prioritized for evaluation and regulation.

#### **10. CONCLUSIONS**

In the U.S., neither federal nor state environmental protection agencies have sufficient authority to require that manufacturers ensure that their flame retardant chemicals are safe for human health. Thus, in consumer products a series of brominated and chlorinated flame retardant chemicals continue to be used without thorough consideration of their possible adverse effects. PBBs, PCBs, brominated tris, Halon, asbestos, and PBDEs are flame retardant materials that only after extensive use were found to have serious long-term negative effects on human health and/or the environment. Moreover, many of the current replacement chemicals are proprietary mixtures, protected by confidential business information regulations, whereas others lack adequate toxicity information, making difficult the accurate assessment of their potential hazards. Producers should be required to provide health and toxicity data about flame retardants and replacement chemicals before such materials are marketed.

Although pentaBDE is no longer being manufactured, a substantial fraction of the pentaBDE commercial mixtures ever produced is still present in furniture, carpet padding, automobiles, and seating in mass transportation. The identification and responsible disposal of pentaBDE-treated products is essential to prevent its future dispersal into the environment and the food supply. Already, PBDEs are widespread contaminants in remote areas, such as the polar regions and the deep oceans, and are considered an environmental 'time bomb' because the compounds continue to migrate from indoor reservoirs into the environment /9,300/. Furniture, electronics, and other products containing PBDEs must be identified and disposed of responsibly. The recent listing of pentaBDE and octaBDE as POPs under the Stockholm Convention should help with the tracking and phasing out of these chemicals from the global recycling flow /302/. Doing so will prevent the further PBDE contamination of food webs and human tissues worldwide.

Firemaster 550<sup>®</sup> and TDCPP, two commonly used pentaBDE replacements produced to meet California standard TB117, appear to share some of the persistence and toxic qualities of pentaBDE. Policy makers should consider the potential impact of contamination by pentaBDE and its replacements as they consider new flammability standards, as well as possible modifications to current standards. The uncontrolled burning of products containing organohalogens should not be allowed because byproducts such as brominated and chlorinated dioxins and furans are often more toxic and persistent than the parent compounds. Landfills with major containment analogous to those required for radioactive waste constitute one possible solution. Complete destruction in wasteto-energy facilities, without the formation of significant quantities of brominated dioxins or furans, is another possible scenario. More research is urgently needed to develop and refine sustainable end-of-life solutions.

This paper raises questions about the validity of certain flammability tests that purport to show a benefit from flame retardants in preventing ignition or slowing fire growth. An additional study, such as a definitive review of the previous research, possibly accompanied by modeling, is needed. The authors question the use of halogenated flame retardants that lack a demonstrated fire safety benefit and that have a high potential for adverse effects on health and the environment.

For the future, flammability standards for manufactured household and commercial products could be designed to be met without added chemicals. Flame retardant chemicals can pose a potentially greater hazard than the risk from the fires they are supposed to prevent. Reducing the use of toxic and untested halogenated flame retardants will protect human and animal health and the global environment. Decision-makers should use peer-reviewed science to evaluate the fire safety benefits as well as the health and environmental risks before promulgating new requirements leading to the use of flame retardant chemicals.

#### ACKNOWLEDGMENTS

The authors wish to thank many colleagues whose expertise in science and policy has informed

this article including Hannah Pingree, House Speaker, State of Maine Legislature, Chellie Pingree, D-Representative, Maine, California State Senator Mark Leno, Bart Broome, Sara Rogers, Janina Pawlowski, Russell Long, Mary Brune, Marjory Luxenberg, Andrew McGuire; Alex Madonik, Michael Kirschner, Raphael Shannon, Ann Stein, Mark Buczek, Vyto Babrauskas, Monica Danon-Schaffer, Tom Muir, Alan Watson and Alex Wilson. We also thank Michelle Berger, Rebecca Daley, Eileen Kramer, Peter Brigham, and Nickilou Krigbaum, for their invaluable assistance in the preparation of the manuscript.

**Disclaimer:** The research described in this article has been reviewed by the National Institutes of Health, and approved for publication. Approval does not signify that the contents necessarily reflect the views of the Agency, nor does the mention of trade names or commercial products constitute endorsement or recommendation for use.

#### REFERENCES

- 1. Alaee M, Arias P, Sjodin A, Bergman Å. An overview of commercially used brominated flame retardants, their applications, their use patterns in different countries/regions and possible modes of release. Environ Int 2003; 29:683-9.
- Bromine Science and Environmental Forum (BSEF), Major brominated flame retardants volume estimates: Total market demand by region in 2001. 2003; <u>http://www.bsef.com</u>.
- Fink U, Hajduk F, Wei Y, Mori H. Flame retardants. SRI Consulting, Specialty Chemicals. 2008.
- Stapleton HM, Klosterhaus S, Blum A, Webster TF. Identification of flame retardants in polyurethane foam collected from baby products. Organohalogen Comp 2010;72 (in press).
- Hoh E, Zhu L, Hites RA. Dechlorane Plus, a chlorinated flame retardant, in the Great Lakes. Environ Sci Technol 2006;40:1184-9.
- Bayen S, Obbard JP, Thomas GO. Chlorinated paraffins: A review of analysis and environmental occurrence. Environ Int 2006;32:915-29.

- US Environmental Protection Agency (US EPA), US Environmental Protection Agency. Shortchain chlorinated paraffins action plan. 2009; http://www.epa.gov/oppt/existingchemicals/pubs /actionplans/sccps\_ap\_2009\_1230\_final.pdf.
- Jiang G. Plenary Talk. 2009 listing of emerging organic contaminants into the Stockholm Convention: Research highlights, challenges and future perspectives in China. 29th International Symposium on Halogenated Persistent Organic Pollutants. August 23-28, Beijing, China. 2009.
- Shaw SD, Kannan K. Polybrominated diphenyl ethers in marine ecosystems of the American continents: Foresight from current knowledge. Rev Environ Health 2009;24:157-229.
- Covaci A, Gerecke AC, Law RJ, Voorspoels S, Kohler M, Heeb NV, et al. Hexabromocyclododecanes (HBCDs) in the environment and humans: A review. Environ Sci Technol 2006; 40:3679-88.
- 11. de Wit CA. An overview of brominated flame retardants in the environment. Chemosphere 2002;46:583-624.
- Hites RA. Polybrominated diphenyl ethers in the environment and in people: A meta-analysis of concentrations. Environ Sci Technol 2004;38: 945-56.
- 13. Johnson-Restrepo B, Adams DH, Kannan K. Tetrabromobisphenol A (TBBPA) and hexabromocyclododecanes (HBCDs) in tissues of humans, dolphins, and sharks from the United States. Chemosphere 2008;70:1935-44.
- Law RJ, Allchin CR, de Boer J, Covaci A, Herzke D, Lepom P, et al. Levels and trends of brominated flame retardants in the European environment. Chemosphere 2006; 64:187-208.
- 15. Tanabe S, Ramu K, Isobe T, Takahashi S. Brominated flame retardants in the environment of Asia-Pacific: an overview of spatial and temporal trends. J Environ Monit 2008;10:188-97.
- Hale RC, Alaee M, Manchester-Neesvig JB, Stapleton HM, Ikonomou MG. Polybrominated diphenyl ether flame retardants in the North American environment. Environ Int 2003;29:771-9.
- 17. Birnbaum LS, Staskal DF. Brominated flame retardants: Cause for concern? Environ Health Perspect 2004;112:9-17.
- Costa LG, Giordano G. Developmental neurotoxicity of polybrominated diphenyl ether (PBDE) flame retardants. NeuroToxicology 2007; 28:1047-67.

- Harley KG, Marks AR, Chevrier J, Bradman A, Sjödin A, Eskenazi B. PBDE concentrations in women's serum and fecundability. Environ Health Perspect 2010;118:699-704.
- Herbstman JB, Sjodin A, Kurzon M, Lederman SA, Jones RS, Rauh V, et al. Prenatal exposure to PBDEs and neurodevelopment. Environ Health Perspect 2010;118:712-9.
- 21. Leung AO; Luksemburg WJ, Wong AS; Wong MH. Spatial distribution of polybrominated diphenyl ethers and polychlorinated dibenzo-pdioxins and dibenzofurans in soil and combusted residue at Guiyu, an electronic waste recycling site in southeast China. Environ Sci Technol 2007; 41(8):2730-7.
- 22. Ma J, Addink R, Yun SH, Cheng J, Wang W, Kannan K. Polybrominated dibenzo-p-dioxins/ dibenzofurans and polybrominated diphenyl ethers in soil, vegetation, workshop-floor dust, and electronic shredder residue from an electronic waste recycling facility and in soils from a chemical industrial complex in eastern China. Environ Sci Technol 2009;43:7350-6.
- Wong MH, Wu SC, Deng WJ, Yu XZ, Luo Q, Leung AO, et al. Export of toxic chemicals - A review of the case of uncontrolled electronicwaste recycling. Environ Pollut 2007;149:131-40.
- 24. Yu X, Zennegg M, Engwall M, Rotander A, Larsson M, Wong MH, et al. E-waste recycling heavily contaminates a Chinese city with chlorinated, brominated and mixed halogenated dioxins. Organohalogen Compd 2008;70:813-6.
- Kang D, Davis LK, Hunt P, Kriebel D. Cancer incidence among male Massachusetts firefighters, 1987–2003. Am J Ind Med 2008;51: 329-35.
- LeMasters GK, Genaidy AM, Succop P, Deddens JA, Sobeih T, Berriera-Viruet H, et al. Cancer risk among firefighters: A review and meta-analysis of 32 studies. J Occup Environ Med 2006;48:1189-1202.
- 27. Allen JG, McClean MD, Stapleton HM, Webster TF. Linking PBDEs in house dust to consumer products using X-ray fluorescence. Environ Sci Technol 2008;42:4222-8.
- 28. Chlorinated Paraffins Industry Association (CPIA). Chlorinated paraffins: A status report. 2009; http:// www.regnet.com/cpia/status\_report.html.
- 29. European Union. European Union risk assessment report diphenyl ether, octabromo

derivative. CAS No: 32536-52-0, EINECS No: 251-087-9. 2003.

- Blum A, Ames BN. Flame-retardant additives as possible cancer hazards. Science 1977;195:17-23.
- Blum A, Gold MD, Ames BN, Kenyon C, Jones FR, Hett EA, et al. Children absorb tris-BP flame retardant from sleepwear: Urine contains the mutagenic metabolite, 2,3-dibromopropanol. Science 1978;201:120-3.
- 32. Gold MD, Blum A, Ames BN. Another flame retardant, tris-(1,3-Dichloro-2-Propyl)-phosphate, and its expected metabolites are mutagens. Science 1978;200:785-7.
- Babich MA, Thomas TA, Hatlelid KM. CPSC staff preliminary risk assessment of flame retardant (FR) chemicals in upholstered furniture foam. Consumer Product Safety Commission. 2006;https://www.cpsc.gov/library/foia/foia06/br ief/uhff1.pdf
- National Toxicology Program (NTP). Substance profiles: Tris(2,3-dibromopropyl) phosphate CAS No. 126-72-7. Report on carcinogens, 11<sup>th</sup> edition, 2005; http://ntp.niehs.nih.gov/ntp/roc/ eleventh/profiles/s061tris.pdf.
- 35. Betts K. New thinking on flame retardants. Environ Health Perspect 2008;116:A210-13.
- Stockholm Convention on Persistent Organic Pollutants. 2009; http://chm.pops.int/. Accessed 2010.
- La Guardia MJ, Hale RC, Harvey E. Evidence of debromination of decabromodiphenyl ether (BDE-209) in biota from a wastewater receiving stream. Environ Sci Technol 2007;41:6663-70.
- Shaw SD, Berger ML, Brenner D, Kannan K, Lohmann N, Päpke O. Bioaccumulation of polybrominated diphenyl ethers and hexabromocyclododecane in the northwest Atlantic marine food web. Sci Total Environ 2009;407:3323-9.
- Stapleton HM, Dodder NG. Photodegredation of decabromodiphenyl ether in natural sunlight. Environ Toxicol Chem 2008;27:306-12.
- Stapleton HM, Alaee M, Letcher RJ, Baker JE. Debromination of the flame retardant decabromo-diphenyl ether by juvenile carp (*Cyprinus carpio*) following dietary exposure. Environ Sci Technol 2004;38:112-9.
- 41. US Environmental Protection Agency (US EPA). Announcements. 2009;http://www.epa.gov/oppt/ pbde/.
- 42. Stapleton HM, Klosterhaus S, Eagle S, Fuh J,

Meeker JD, Blum A, et al. Detection of organophosphate flame retardants in furniture foam and U.S. house dust. Environ Sci Technol 2009;43:7490-5.

- 43. Stapleton HM, Allen JG, Kelly SM, Konstantinov A, Klosterhaus S, Watkins D, et al. Alternate and new brominated flame retardants detected in U.S. house dust. Environ Sci Technol 2008;42:6910-6.
- 44. Klosterhaus S, Konstantinov A, Stapleton H. Characterization of the brominated chemicals in a pentaBDE replacement mixture and their detection in biosolids collected from two San Francisco Bay area wastewater treatment plants. 2008;http:// www.sfei.org/rmp/posters/08BFR Poster klosterhaus shrunk.pdf.
- 45. Lam JC, Lau RK, Murphy MB, Lam PK. Temporal trends of hexabromocyclododecanes (HBCDs) and polybrominated diphenyl ethers (PBDEs) and detection of two novel flame retardants in marine mammals from Hong Kong, South China. Environ Sci Technol 2009;43:6944–9.
- Weschler CJ, Nazaroff WW. Semivolatile organic compounds in indoor environments. Atmos Environ 2008;42: 9018-40.
- 47. Johnson-Restrepo B, Kannan K. An assessment of sources and pathways of human exposure to polybrominated diphenyl ethers in the United States. Chemosphere 2009;76:542-8.
- 48. Lorber M. Exposure of Americans to polybrominated diphenyl ethers. J Expo Sci Environ Epidemiol 2008;18:2-19.
- 49. Wu N, Herrmann T, Paepke O, Tickner J, Hale R, Harvey E, et al. Human exposure to PBDEs: Associations of PBDE body burdens with food consumption and house dust concentrations. Environ Sci Technol 2007;41:1584-9.
- World Health Organization (WHO). Flame retardants: Tris (chloropropyl) phosphate and tris (2 chloroethyl)phosphate. Environ Health Criteria 209. Geneva, 1998.
- 51. California Office of Environmental Health Hazard Assessment (OEHHA). Proposition 65: The Safe Drinking Water and Toxic Enforcement Act of 1986. http://www.oehha.org/prop65.html.
- Reemtsma T, Quintana JB, Rodil R, Garcia-Lopez M, Rodriguez I. Organophosphorus flame retardants and plasticizers in water and air I. Occurrence and fate. T Anal Chem 2008;27:727-37.
- 53. Tittlemier SA, Halldorson T, Stern GA, Tomy

GT. Vapor pressures, aqueous solubilities and Henry's law constants of some brominated flame retardants. Environ Toxicol Chem 2002;21:1804-10.

- 54. Gauthier LT, Potter D, Hebert CE, Letcher RJ. Temporal trends and spatial distribution of nonpolybrominated diphenyl ether flame retardants in the eggs of colonial populations of Great Lakes herring gulls. Environ Sci Technol 2009; 43:312-7.
- Hoh E, Zhu L, Hites RA. Novel flame retardants, 1,2-bis(2,4,6-tribromophenoxy)-ethane and 2,3,4, 5,6-pentabromoethylbenzene, in United States' environmental samples. Environ Sci Technol 2005;39:2472-7.
- 56. Ricklund N, Kierkegaard A, McLachlan MS. An international survey of decabromodiphenyl ethane (deBDethane) and decabromodiphenyl ether (decaBDE) in sewage sludge samples. Chemosphere 2008;73:1799-1804.
- 57. Gao F, Luo X, Yang Z, Wang X, Mai B. Brominated flame retardants, polychlorinated biphenyls, and organochlorine pesticides in bird eggs from the Yellow River Delta, North China. Environ Sci Technol 2009;43:6956-62.
- 58. Hu G, Luo X, Dai J, Zhang X, Wu H, Zhang C, et al. Brominated flame retardants, polychlorinated biphenyls, and organochlorine pesticides in captive giant panda (*Ailuropoda melanoleuca*) and red panda (*Ailurus fulgens*) from China. Environ Sci Technol 2008;42:4704-9.
- 59. Bromine Science Environmental Forum (BSEF). Factsheet. HBCD Hexabromocyclododecane. 2009; http://www.bsef.com.
- 60. Stapleton HM, Dodder NG, Kucklick JR, Reddy CM, Schantz MM, Becker PR, et al. Determination of HBCD, PBDEs and MeO-BDEs in California sea lions (*Zalophus californianus*) stranded between 1993 and 2003. Mar Pollut Bull 2006;52:522-31.
- 61. National Chemicals Inspectorate (KEMI). Draft of the EU risk assessment report on hexabromocyclododecane. Sundbyberg, Sweden. 2005.
- 62. US Environmental Protection Agency (US EPA). Flame retardants in printed circuit boards. 2008; http://www.epa.gov/dfeprojects/pcb/full\_report\_ pcb\_flame\_retardants\_report\_draft\_11\_10\_08\_to \_e.pdf.
- 63. Kuester RK, Solyom AM, Rodriguez VP, Sipes IG. The effects of dose, route, and repeated dosing on the disposition and kinetics of

tetrabromobisphenol A in male f-344 rats. Toxicol Sci 2007;96:237-45.

- 64. Schauer UMD, Volkel W, Dekant W. Toxicokinetics of tetrabromobisphenol A in humans and rats after oral administration. Toxicol Sci 2006; 91:49-58.
- 65. He M-J, Luo X-J, Yu L-H, Liu J, Zhang X-L, Chen S-J, et al. Tetrabromobisphenol-A and hexabromocyclododecane in birds from an ewaste region in South China: Influence of diet on diastereoisomer- and enantiomer-specific distribution and trophodynamics. Environ Sci Technol 2010; 44: 5748-54.
- 66. Shi T, Chen S-J, Luo X-J, Zhang X-L, Tang C-M, Luo Y, et al. Occurrence of brominated flame retardants other than polybrominated diphenyl ethers in environmental and biota samples from southern China. Chemosphere 2009;74: 910-6.
- 67. Harrad S, Abdallah MA-E, Rose NL, Turner SD, Davidson TA. Current-use brominated flame retardants in water, sediment, and fish from English lakes. Environ Sci Technol 2009;43: 9077-83.
- European Union. European Union risk assessment report on 2,20,6,60-tetrabromo-4,40-iso-propylene diphenol (tetrabromobisphenol-A). CAS no. 79-94-7, EINECS no. 201-236-9, European Chemicals Bureau, Ispra, Italy. 2005.
- Ronen Z, Abeliovich A. Anaerobic-aerobic process for microbial degradation of tetrabromo-bisphenol A. Appl Environ Microb 2000;66:2372-7.
- United Nations Environment Programme (UNEP). UNEP/POPS/POPRC.5/2 Revised draft rRisk profile: Short-chained chlorinated paraffins. 2009; <u>http://chm.pops.int/Convention/</u> POPsReviewCommittee/hrPOPRCMeetings/POP RC5/POPRC5Documents/tabid/592/language/en-US/Default.aspx.
- 71. Environment Canada. Follow-up report on a PSL1 assessment for which data were insufficient to conclude whether the substances were "toxic" to the environment and to the human health. 2008; http://www.ec.gc.ca/CEPA Registry/documents/subs\_list/ChlorinatedParaffi ns/CPs\_followup.pdf.
- 72. Sverko E, Reiner EJ, Tomy GT, McCrindle R, Shen L, Arsenault G, et al. Compounds structurally related to Dechlorane Plus in sediment and biota from Lake Ontario (Canada). Environ Sci Technol 2010;44:574-9.
- 73. Shen L, Reiner EJ, MacPherson KA, Kolic TM,

Sverko E, Helm PA, et al. Identification and screening analysis of halogenated norbornene flame retardants in the Laurentian Great Lakes: Dechloranes 602, 603, and 604. Environ Sci Technol 2010;44:760-6.

- 74. Tomy GT, Pleskach K, Ismail N, Whittle DM, Helm PA, Sverko E, et al. Isomers of Dechlorane Plus in Lake Winnipeg and Lake Ontario food webs. Environ Sci Technol 2007;41:2249–54.
- 75. Zhu J, Feng YL, Shoeib M. Detection of Dechlorane Plus in residential indoor dust in the city of Ottawa, Canada. Environ Sci Technol 2007; 41:7694-8.
- 76. Zota AR, Rudel RA, Morello-Frosch RA, Brody JG. Elevated house dust and serum concentrations of PBDEs in California: Unintended consequences of furniture flammability standards? Environ Sci Technol 2008;42:8158-64.
- 77. Muir DC, Howard PH, Meylan W. Developing analytical methodology for PB&T substances - a systematic process for identification of important chemicals: An update. Final Report to US EPA Great Lakes National Program Office, WSTD Contribution No. 09-045. Waters Science & Technology Directorate, Environment Canada: Burlington, Ontario, Canada; 25pp + appendix. 2008.
- Darnerud PO. Brominated flame retardants as possible endocrine disrupters. Int J Androl 2008; 31:152-60.
- 79. Legler J. New insights into the endocrine disrupting effects of brominated flame retardants. Chemosphere 2008;73:216-22.
- Zhang Y, Guo GL, Han X, Zhu C, Kilfoy BA, Zhu Y, Boyle P, Zheng T. Do polybrominated diphenyl ethers (PBDE) increase the risk of thyroid cancer? Biosci Hyp 2008;1:195-9.
- Lundgren M, Darnerud PO, Molin Y, Lilienthal H, Blomberg J, Ilbäck N-G. Viral infection and PBDE exposure interact on CYP gene expression and enzyme activities in the mouse liver. Toxicology 2007;242:100-8.
- 82. Szabo DT, Richardson VM, Ross DG, Diliberto JJ, Kodavanti PRS, Birnbaum LS. Effects of perinatal PBDE exposure on hepatic phase I, phase II, phase III, and deiodinase 1 gene expression involved in thyroid hormone metabolism in male rat pups. Toxicol Sci 2009; 107:27-39.
- 83. Kuriyama SN, Wanner A, Fidalgo-Neto AA,

Talsness CE, Koerner W, Chahoud I. Developmental exposure to low-dose PBDE-99: Tissue distribution and thyroid hormone levels. Toxicology 2007;242:80-90.

- 84. Lilienthal H, Hack A, Roth-Härer A, Grande SW, Talsness CE. Effects of developmental exposure to 2,2',4,4',5-pentabromodiphenyl ether (PBDE-99) on sex steroids, sexual development, and sexually dimorphic behavior in rats. Environ Health Perspect 2006;114:194-201.
- 85. McDonald T. Polybrominated diphenyl ether levels among United States residents: Daily intake and risk of harm to the developing brain and reproductive organs. Integr Environ Assess Manage 2005;1:343-54.
- 86. Talsness CE, Kuriyama SN, Sterner-Kock A, Schnitker P, Grande SW, Shakibael M, et al. In utero and lactational exposures to low doses of polybrominated diphenyl ether-47 alter the repro-ductive system and thyroid gland of female rat offspring. Environ Health Perspect 2008;116: 308-14.
- Watanabe W, Shimizu T, Hino A, Kurokawa M. Effects of decabrominated diphenyl ether (DBDE) on developmental immunotoxicity in offspring mice. Environ Toxicol Pharm 2008;26: 315-9.
- Martin PA, Mayne GJ, Bursian SJ, Tomy GT, Palace VP, Pekarik C, et al. Immunotoxicity of the commercial polybrominated diphenyl ether mixture DE-71 in ranch mink (*Mustela vision*). Environ Toxicol Chem 2007;26:988-97.
- 89. Eriksson P, Fischer C, Fredriksson A. Polybrominated diphenyl ethers, a group of brominated flame retardants, can interact with polychlorinated biphenyls in enhancing developmental neurobehavioral defects. Toxicol Sci 2006;94:302-9.
- 90. Eriksson P, Jakobsson E, Fredriksson A. Brominated flame retardants: A novel class of developmental neurotoxicants in our environment? Environ Health Perspect 2001;109:903-8.
- 91. Viberg H, Fredriksson A, Jakobsson E, Orn U, Eriksson P. Neurobehavioral derangements in adult mice receiving decabrominated diphenyl ether (PBDE 209) during a defined period of neonatal brain development. Toxicol Sci 2003; 76:112-20.
- 92. Viberg H, Fredriksson A, Eriksson P. Neonatal exposure to polybrominated diphenyl ether (PBDE 153) disrupts spontaneous behaviour,

impairs learning and memory, and decreases hippocampal cholinergic receptors in adult mice. Toxicol Appl Pharm 2003;192:95-106.

- 93. Viberg H, Fredriksson A, Eriksson P. Neonatal exposure to the brominated flame-retardant, 2,2',4,4',5-pentabromodiphenyl ether, decreases cholinergic nicotinic receptors in hippocampus and affects spontaneous behaviour in the adult mouse. Environ Toxicol Pharm 2004;17:61-5.
- 94. Viberg H, Johansson N, Fredriksson A, Eriksson J, Marsh G, Eriksson P. Neonatal exposure to higher brominated diphenyl ethers, hepta-, octa-, or nonabromodiphenyl ether, impairs spontaneous behavior and learning and memory functions of adult mice. Toxicol Sci 2006;92: 211-8.
- 95. Johansson N, Viberg H, Fredriksson A, Eriksson P. Neonatal exposure to deca-brominated diphenyl ether (PBDE 209) causes dose-response changes in spontaneous behaviour and cholinergic susceptibility in adult mice. NeuroToxicology 2008;29:911-9.
- 96. Viberg H, Fredriksson A, Eriksson P. Changes in spontaneous behaviour and altered response to nicotine in the adult rat, after neonatal exposure to the brominated flame retardant, decabrominated diphenyl ether (PBDE 209). Neuro Toxicology 2007;28:136-42.
- 97. Rice DC, Thompson WD, Reeve EA, Onos KD, Assadollahzadeh M, Markowski VP. Behavioral changes in aging but not young mice after neonatal exposure to the polybrominated flame retardant DecaBDE. Environ Health Perspect 2009; 117:1903-11.
- 98. Rice DC, Reeve EA, Herlihy A, Zoeller RT, Thompson WD, Markowski VP. Developmental delays and locomotor activity in the C57BL6/J mouse following neonatal exposure to the fullybrominated PBDE, decabromodiphenyl ether. Neurotoxicol Teratol 2007;29:511-20.
- 99. Hardy ML, Banasik M, Stedeford T. Toxicology and human health assessment of decabromodiphenyl ether. Crit Rev Toxicol 2009;39:1-44.
- 100. He P, Wang AG, Xia T, Gao P, Niu Q, Guo LJ, et al. Mechanisms underlying the develop-mental neurotoxic effect of PBDE-47 and the enhanced toxicity associated with its combination with PCB153 in rats. Neurotoxicology 2009;30: 1088-95.
- 101. Hoppe AA, Carey GB. Polybrominated diphenyl ethers as endocrine disruptors of adipocyte

metabolism. Obesity 2007;15:2942-50.

- 102. Stoker TE, Laws SC, Crofton KM, Hedge JM, Ferrell JM, Cooper RL. Assessment of DE-71, a commercial polybrominated diphenyl ether (PBDE) mixture, in the EDSP male and female pubertal protocols. Toxicol Sci 2004;78:144-55.
- 103. Stoker TE, Cooper RL, Lambright CS, Wilson VS, Furr J, Gray LE. In vivo and in vitro antiandrogenic effects of DE-71, a commercial polybrominated diphenyl ether (PBDE) mixture. Toxicol Appl Pharm 2005;207:78-88.
- 104. National Toxicology Program (NTP). Toxicology and carcinogenesis studies of decabromodiphenyl oxide (CAS No. 1163-19-5) in F344/N rats and B6C3F1 mice (feed studies). TR-309. Research Triangle Park, NC, 1986.
- 105. Bucher JR. The National Toxicology Program Today. 2007;<u>http://ntp.niehs.nih.gov/files/Bucher</u> final.pdf.
- 106. Kannan K, Blankenship AL, Jones PD, Giesy JP. Toxicity reference values for the toxic effects of polychlorinated biphenyls to aquatic mammals. Hum Ecol Risk Assess 2000;6:181-201.
- 107. Zhang S, Bursian S, Martin PA, Chan HM, Martin JW. Dietary accumulation, disposition and metabolism of technical pentabrominated diphenyl ether (DE-71) in pregnant mink (*Mustela vision*) and their offspring. Environ Toxicol Chem 2008;27:1184-93.
- 108. Frederiksen M, Vorkamp K, Thomsen M, Knudsen LE. Human internal and external exposure to PBDEs—A review of levels and sources. Int J Hyg Environ Health 2009;212:109-34.
- 109. Schecter A, Harris TR, Shah N, Musumba A, Päpke O. Brominated flame retardants in US food. Mol Nutr Food Res 2008;52:266-72.
- 110. Johnson-Restrepo B, Kannan K, Rapaport D, Rodan B. Polybrominated diphenyl ethers and polychlorinated biphenyls in human adipose tissue from New York. Environ Sci Technol 2005;39:8243-50.
- 111. Kalantzi OI, Brown FR, Caleffi M, Goth-Goldstein R, Petreas M. Polybrominated diphenyl ethers and polychlorinated biphenyls in human breast adipose samples from Brazil. Environ Int 2009;35:113-7.
- 112. Pérez-Maldonado IN, Ramírez-Jiménez MD, Martínez-Arévalo LP, López-Guzmán OD, Athanasiadou M, Bergman Å, et al. Exposure assessment of polybrominated diphenyl ethers

(PBDEs) in Mexican children. Chemosphere 2009;75:1215-20.

- 113. Sjödin A, Päpke O, McGahee EE, Focant J-F, Jones RS, Pless-Mulloli T, et al. Concentration of polybrominated diphenyl ethers (PBDEs) in household dust from various countries. Chemosphere 2008;73:S131-6.
- 114. Fischer D, Hooper K, Athanasiadou M, Athanasiadis M, Bergman Å. Children show highest levels of polybrominated diphenyl ethers in a California family of four: A case study. Environ Health Perspectect 2006;114: 1581-4.
- 115. Johnson-Restrepo B, Addink R, Wong C, Arcaro K, Kannan K. Polybrominated diphenyl ethers and organochlorine pesticides in breast milk from Massachusetts, USA. J Environ Monit 2007;9:1205-12.
- 116. Petreas M, She J, Brown FR, Winkler J, Windham GC, Rogers E, et al. High body burdens of 2,2',4,4'-tetrabromodiphenyl ether (BDE-47) in California women. Environ Health Perspect 2003;111:1175-80.
- 117. She J, Petreas M, Winker J, Visita P, McKinney M, Kopec D. PBDEs in the San Francisco Bay Area: measurements in harbor seal blubber and human breast adipose tissue. Chemosphere 2002;46:697-707.
- 118. Rose M, Bennett DH, Bergman Å, Fangstrom BF, Pessah IN, Hertz-Picciotto I. PBDEs in 2-5 year-old children from California and associations with diet and indoor environment. Environ Sci Technol 2010;44:2648-53.
- 119. Lim J-S, Lee D-H, Jacobs DRJ. Association of brominated flame retardants with diabetes and metabolic syndrome in the U.S. population, 2003-2004. Diabetes Care 2008;31:1802-7.
- 120. Harley KG, Chevrier J, Bradman A, Sjodin A, Eskenazi B. Associations between maternal PBDE serum concentrations and birth weight and duration of gestation. Organohalogen Compd 2009;71:2251.
- 121. Roze E, Meijer L, Bakker A, Van Braeckel KN, Sauer PJ, Bos AF. Prenatal exposure to organohalogens, including brominated flame retardants, influences motor, cognitive, and behavioral performance at school age. Environ Health Perspect 2009;117:1953-8.
- 122. Schreiber T, Gassmann K, Götz C, Hübenthal U, Moors M, Krause G, et al. Polybrominated diphenyl ethers induce developmental neurotoxicity in a human in vitro model: Evidence for

endocrine disruption. Environ Health Perspect 2010;118:572-8.

- 123. Wu K, Xu X, Liu J, Guo Y, Li Y, Huo X. Polybrominated diphenyl ethers in umbilical cord blood and relevant factors in neonates from Guiyu, China. Environ Sci Technol 2010;44:813-9.
- 124. Chao H-R, Wang S-L, Lee W-J, Wang Y-F, Päpke O. Levels of polybrominated diphenyl ethers (PBDEs) in breast milk from central Taiwan and their relation to infant birth outcome and maternal menstruation effects. Environ Int 2007;33:239-45.
- 125. Main KM, Kiviranta H, Virtanen HE, Sundqvist E, Tuomisto JT, Tuomisto J, et al. Flame retardants in placenta and breast milk and crypt-orchidism in newborn boys. Environ Health Perspect 2007;115:1519-26.
- 126. Akutsu K, Takatori S, Nozawa S, Yoshiike M, Nakazawa H, Hayakawa K, et al. Polybrominated diphenyl ethers in human serum and sperm quality. B Environ Contam Tox 2008;80:345-50.
- 127. Meeker JD, Johnson PI, Camann D, Hauser R. Polybrominated diphenyl ether (PBDE) concentrations in house dust are related to hormone levels in men. Sci Total Environ 2009; 407:3425-9.
- 128. Turyk ME, Persky VW, Imm P, Knobeloch L, Chatterton RJ, Anderson HA. Hormone disruption by PBDEs in adult male sport fish consumers. Environ Health Perspect 2008;116: 1635-41.
- 129. Dallaire R, Dewailly E, Pereg D, Dery S, Ayotte P. Thyroid function and plasma concentrations of polyhalogenated compounds in Inuit adults. Environ Health Perspect 2009;117:1380-6.
- 130. Yuan J, Chen L, Chen D, Guo H, Bi X, Ju Y, et al. Elevated serum polybrominated diphenyl ethers and thyroid-stimulating hormone associated with lymphocytic micronuclei in Chinese workers from an e-waste dismantling site. Environ Sci Technol 2008;42:2195-200.
- 131. Hardell L, Eriksson M, Lindstrom G, Van Bavel B, Linde A, Carlberg M, et al. Case-control study on concentrations of organohalogen compounds and titers of antibodies to Epstein-Barr virus antigens in the etiology of non-Hodgkin lymphoma. Leuk Lymph 2001;42:619-29.
- 132. Elliott JE, Wilson LK, Wakeford B. Polybrominated diphenyl ether trends in eggs of marine and freshwater birds from British Columbia, Canada, 1979-2002. Environ Sci

Technol 2005;39:5584-91.

- 133. Ikonomou MG, Rayne S, Addison RF. Exponential increases of the brominated flame retardants, polybrominated diphenyl ethers, in the Canadian arctic from 1981 to 2000. Environ Sci Technol 2002;36:1886-92.
- 134. Johnson-Restrepo B, Kannan K, Addink R, Adams DH. Polybrominated diphenyl ethers and polychlorinated biphenyls in a marine foodweb of coastal Florida. Environ Sci Technol 2005; 39:8243-50.
- 135. Ross PS, Couillard CM, Ikonomou MG, Johannessen SC, Lebeuf M, Macdonald RW, et al. Large and growing environmental reservoirs of Deca-BDE present an emerging health risk for fish and marine mammals. Mar Pollut Bull 2009;58:7-10.
- 136. Arkoosh MR, Boylen D, Dietrich J, Anulacion BF, Ylitalo GM, Bravo CF, et Disease susceptibility of salmon exposed to polybrominated diphenyl ethers (PBDEs). Aquat Toxicol 2010; 98:51-9.
- 137. Chou C-T, Hsiao Y-C, Ko F-C, Cheng J-O, Cheng Y-M, Chen T-H. Chronic exposure of 2,2',4,4'-tetrabromodiphenyl ether (PBDE-47) alters locomotion behavior in juvenile zebrafish (*Danio rerio*). Aquat Toxicol 2010;98:388-95.
- 138. Tomy GT, Palace VP, Halldorson T, Braekevelt E, Danell R, Wautier K, et al. Bioaccumulation, biotransformation, and biochemical effects of brominated diphenyl ethers in juvenile lake trout (*Salvelinus namaycush*). Environ Sci Technol 2004;38:1496-1504.
- 139. Muirhead EK, Skillman AD, Hook SE, Schultz IR. Oral exposure of PBDE-47 in fish: Toxicokinetics and reproductive effects in Japanese medaka (*Oryzias latipes*) and fathead minnows (*Pimephales promelas*). Environ Sci Technol 2006;40:523-8.
- 140. Timme-Laragy AR, Levin ED, Di Giulio RT. Developmental and behavioral effects of embryonic exposure to the polybrominated diphenylether mixture DE-71 in the killifish (*Fundulus heteroclitus*). Chemosphere 2006;62: 1097-1104.
- 141. Lema SC, Schultz IR, Scholz NL, Incardona JP, Swanson P. Neural defects and cardiac arrhythmia in fish larvae following embryonic exposure to 2,2',4,4'-tetrabromodiphenyl ether (PBDE 47). Aquat Toxicol 2007;82:296-307.
- 142. Fernie KJ, Shutt JL, Mayne GJ, Hoffman D,

Letcher RJ, Drouillard KG, et al. Exposure to polybrominated diphenyl ethers (PBDEs): Changes in thyroid, vitamin a, glutathione homeostasis, and oxidative stress in American kestrels (*Falco sparverius*). Toxicol Sci 2005; 88:375-83.

- 143. Fernie KJ, Shutt JL, Letcher RJ, Ritchie JI, Sullivan K, Bird DM. Changes in reproductive courtship behaviors of adult American kestrels (*Falco sparverius*) exposed to environmentally relevant levels of the polybrominated diphenyl ether mixture, DE-71. Toxicol Sci 2008;102:171-8.
- 144. Fernie KJ, Shutt JL, Letcher RJ, Ritchie IJ, Bird DM. Environmentally relevant concentrations of DE-71 and HBCD alter eggshell thickness and reproductive success of American kestrels. Environ Sci Technol 2009;43:2124-30.
- 145. Johansson AK, Sellstrom U, Lindberg P, Bignert A, de Wit CA. Polybrominated diphenyl ether congener patterns, hexabromocyclododecane, and brominated biphenyl 153 in eggs of peregrine falcons (*Falco peregrinus*) breeding in Sweden. Environ Toxicol Chem 2009;28:9-17.
- 146. McKernan MA, Rattner BA, Hale RC, Ottinger MA. Toxicity of polybrominated diphenyl ethers (DE-71) in chicken (*Gallus gallus*), mallard (*Anas platyrhynchos*), and American kestrel (*Falco sparverius*) embryos and hatchlings. Environ Toxicol Chem 2009;28:1007-12.
- 147. Van den Steen E, Eens M, Covaci A, Dirtu AC, Jaspers VL, Neels H, et al. An exposure study with polybrominated diphenyl ethers (PBDEs) in female European starlings (*Sturnus vulgaris*): Toxicokinetics and reproductive effects. Environ Pollut 2009;157:430-6.
- 148. Henny CJ, Kaiser JL, Grove RA, Johnson BL, Letcher RJ. Polybrominated diphenyl ether flame retardants in eggs may reduce reproductive success of ospreys in Oregon and Washington, USA. Ecotoxicology 2009;18:802-13.
- 149. Meng X-Z, Blasius ME, Gossett RW, Maruya KA. Polybrominated diphenyl ethers in pinnipeds stranded along the southern California coast. Environ Pollut 2009;157:2731-6.
- 150. Krahn MM, Hanson MB, Baird RW, Boyer RH, Burrows DG, Emmons CK, et al. Persistent organic pollutants and stable isotopes in biopsy samples (2004/2006) from Southern Resident killer whales. Mar Pollut Bull 2007;54:1903-11.
- 151. Rayne S, Ikonomou MG, Ross PS, Ellis GM, Barrett-Lennard LG. PBDEs, PBB, and PCNs in

three communities of free-ranging killer whales (*Orcinus orca*) from the northeastern Pacific ocean. Environ Sci Technol 2004;39:4293-9.

- 152. Shaw SD, Brenner D, Berger ML, Fang F, Hong C-S, Addink R, Hilker D. Bioaccumulation of polybrominated diphenyl ethers in harbor seals from the northwest Atlantic. Chemosphere 2008; 73:1773-80.
- 153. Fair PA, Mitchum GB, Hulsey TC, Adams J, Zolman ES, McFee W, et al. Polybrominated diphenyl ethers (PBDEs) in blubber of freeranging bottlenose dolphins (*Tursiops truncatus*) from two southeast Atlantic estuarine areas. Arch Environ Con Tox 2007;53:483-94.
- 154. Hall AJ, Kalantzi OI, Thomas GO. Polybrominated diphenyl ethers (PBDEs) in grey seals during their first year of life - are they thyroid hormone endocrine disruptors? Environ Pollut 2003;126:29-37.
- 155. Hall AJ, Thomas GO. Polychlorinated biphenyls, DDT, polybrominated diphenyl ethers and organic pesticides in United Kingdom harbor seals (*Phoca vitulina*)-mixed exposures and thyroid homeostasis. Environ Toxicol Chem 2007;26:851-61.
- 156. Beineke A, Siebert U, McLachlan M, Bruhn R, Thron K, Failing K, et al. Investigations of the potential influence of environmental contaminants on the thymus and spleen of harbor porpoises (*Phocoena phocoena*). Environ Sci Technol 2005;39:3933-8.
- 157. Kannan K, Perrotta E, Thomas NJ, Aldous KM. A comparative analysis of polybrominated diphenyl ethers and polychlorinated biphenyls in southern sea otters that died of infectious diseases and noninfectious causes. Arch Environ Contam Toxicol 2007;53:293-302.
- 158. Hall AJ, Thomas GO, McConnell BJ. Exposure to persistent organic pollutants and first-year survival probability in gray seal pups. Environ Sci Technol 2009;43:6364-9.
- 159. Talsness CE, Andrade AJ, Kuriyama SN, Taylor JA, Vom Saal FS. Components of plastic: experimental studies in animals and relevance for human health. Philos T Roy Soc B 2009;364: 2079-96.
- 160. Boecker RH, Schwind B, Kraus V, Pullen S, Tiegs G. Cellular disturbances by various brominated flame retardants (Abstract) Presented at the Second International Workshop on Brominated Flame Retardants, 14-16 May 2001, Stockholm, Sweden, 2001.

- Strack S, Detzel T, Wahl M, Kuch B, Krug HF. Cytotoxicity of TBBPA and effects on proliferation, cell cycle and MAPK pathways in mammalian cells. Chemosphere 2007;67:s405-11.
- 162. Pullen S, Boecker R, Tiegs G. The flame retardants tetrabromobisphenol A and tetrabromobisphenol A-bisallylether suppress the induction of interleukin-2 receptor  $\alpha$  chain (CD25) in murine splenocytes. Toxicology 2003;184:11-22.
- 163. Reistad T, Mariussen E, Fonnum F. In vitro toxicity of tetrabromobisphenol-A on cerebellar granule cells: cell death, free radical formation, calcium influx and extracellular glutamate. Toxicol Sci 2007;96:268-78.
- 164. Lilienthal H, Verwer CM, van der Ven LT, Piersma AH, Vos JG. Exposure to tetrabromobisphenol A (TBBPA) in Wistar rats: Neurobehavioral effects in offspring from a onegeneration reproduction study. Toxicology 2008; 246:45-54.
- 165. Nakajima A, Saigusa D, Tetsu N, Yamakuni T, Tomoika Y, Hishinuma T. Neurobehavioral effects of tetrabromobisphenol A, a brominated flame retardant, in mice. Toxicol Lett 2009; 189:78-83.
- 166. Kester MH, Bulduk S, van Toor H, Tibboel D, Meinl W, Glatt H, et al. Potent inhibition of estrogen sulfotransferase by hydroxylated metabolites of polyhalogenated aromatic hydrocarbons reveals alternative mechanism for estrogenic activity of endocrine disrupters. J Clin Endocr Metab 2002;87:1142-50.
- 167. Kuiper RV, van den Brandhof EJ, Leonards PE, van der Ven LT, Wester PW, Vos JG. Toxicity of tetrabromobisphenol A (TBBPA) in zebrafish (*Danio rerio*) in a partial life-cycle test. Arch Toxicol 2007;81:1-9.
- 168. Jurgella GF, Marwah A, Malison JA, Peterson R, Barry TP. Effects of xenobiotics and steroids on renal and hepatic estrogen metabolism in lake trout. Gen Comp Endocr 2006;148:273-81.
- 169. Hamers T, Kamstra JH, Sonneveld E, Murk AJ, Kester MH, Andersson PL, et al. In vitro profiling of the endocrine-disrupting potency of brominated flame retardants. Toxicol Sci 2006;92:157-73.
- 170. Meerts IA, van Zanden JJ, Luijks EAC, van Leeuwen-Bol I, Marsh G, Jakobsson E, et al. Potent competitive interactions of some brominated flame retardants and related compounds with human transthyretin in vitro. Toxicol Sci 2000;56:95-104.

- 171. Kitamura S, Jinno N, Ohta S, Kuroki H, Fujimoto N. Thyroid hormonal activity of the flame retardants tetrabromobisphenol A and tetrachlorobisphenol A. Biochem Biophys Res Commun 2002;293:554-9.
- 172. Kitamura S, Kato T, Iida M, Jinno N, Suzuki T, Ohta S, et al. Anti-thyroid hormonal activity of tetrabromobisphenol A, a flame retardant, and related compounds: Affinity to the mammalian thyroid hormone receptor, and effect on tadpole metamorphosis. Life Sci 2005;76:1589-1601.
- 173. Kitamura S, Suzuki T, Sanoh S, Kohta R, Jinno N, Sugihara K, et al. Comparative study of the endocrine-disrupting activity of bisphenol A and 19 related compounds. Toxicol Sci 2005;84:249-59.
- 174. Schriks M, Vrabie CM, Gutleb AC, Faassen EJ, Rietjens IM, Murk AJ. T-screen to quantify functional potentiating, antagonistic and thyroid hormone-like activities of poly halogenated aromatic hydrocarbons (PHAHs). Toxicol In Vitro 2006;20:490-8.
- 175. van der Ven LT, van de Kuil T, Verhoef A, Verwer CM, Lilienthal H, Leonards PE, et al. Endocrine effects of tetrabromobisphenol-A (TBBPA) in Wistar rats as tested in a onegeneration reproduction study and a subacute toxicity study. Toxicology 2008;245:76-89.
- 176. Darnerud PO. Toxic effects of brominated flame retardants in man and in wildlife. Environ Int 2003;29:841-53.
- 177. Germer S, Piersma AH, van der Ven LT, Kamyschnikow A, Fery Y, Schmitz H-J, Schrenk D. Subacute effects of the brominated flame retardants hexabromocyclododecane and tetrabromobisphenol A on hepatic cytochrome P450 levels in rats. Toxicology 2006;218:229-36.
- 178. Ronisz D, Finne EF, Karlsson H, Förlin L. Effects of the brominated flame retardants hexabromocyclododecane (HBCDD), and tetrabromobisphenol A (TBBPA), on hepatic enzymes and other biomarkers in juvenile rainbow trout and feral eelpout. Aquat Toxicol 2004;69:229-45.
- 179. Helleday T, Tuominen KL, Bergman Å, Jenssen D. Brominated flame retardants induce intragenic recombination in mammalian cells. Mutat Res 1999;439:137-47.
- 180. Canton RF, Peijnenburg AA, Hoogenboon RL, Piersma AH, van der Ven LT, van den Berg M, et al. Subacute effects of hexabromocyclododecane (HBCD) on hepatic gene expression

profiles in rats. Toxicol Appl Pharmacol 2008; 231:267-72.

- 181. Chengelis CP. A 90-day oral (gavage) toxicity study of HBCD in rats. WIL-186012. Brominated Flame Retardant Industry Panel, Chemical Manufacturers Association. Arlington, VA, 2001.
- 182. Ema M, Fujii S, Hirata-Koizumi M, Matsumoto M. Two-generation reproductive toxicity study of the flame retardant hexabromocyclododecane in rats. Reprod Toxicol 2007;25:335-51.
- 183. van der Ven LT, Verhoef A, van de Kuil T, Slob W, Leonards PE, Visser TJ, et al. A 28-day oral dose toxicity study enhanced to detect endocrine effects of hexabromocyclododecane in Wistar rats. Toxicol Sci 2006;94:281-92.
- 184. Yamada-Okabe T, Sakai H, Kashima Y, Yamada-Okabe H. Modulation at a cellular level of the thyroid hormone receptor-mediated gene expression by 1,2,5,6,9,10-hexabromocyclododecane (HBCD), 4,4'-diiodobiphenyl (DIB), and nitrofen (NIP). Toxicol Lett 2005;155:127-33.
- 185. van der Ven LT, van de Kuil T, Leonards PE, Slob W, Lilienthal H, Litens S, et al. Endocrine effects of hexabromocyclododecane (HBCD) in a one-generation reproduction study in Wistar rats. Toxicol Lett 2009;185:51-62.
- 186. Eriksson P, Viberg H, Jakobsson E, Orn U, Fredriksson A. A brominated flame retardant, 2,2<sup>,</sup>4,4<sup>,</sup>,5-pentabromodiphenyl ether: Uptake, retention, and induction of neurobehavioral alterations in mice during a critical phase of neonatal brain development. Toxicol Sci 2002; 67:98-103.
- 187. Eriksson P, Fischer C, Fredriksson A. Polybrominated diphenyl ethers, a group of brominated flame retardants, can interact with polychlorinated biphenyls in enhancing developmental neurobehavioral defects. Toxicol Sci 2006;94:302-9.
- 188. Reistad T, Fonnum F, Mariussen E. Neurotoxicity of the pentabrominated diphenyl ether mixture, DE-71, and hexabromocyclododecane (HBCD) in rat cerebellar granule cells in vitro. Arch Toxicol 2006;80:785-96.
- 189. Dingemans MML, Heusinkveld HJ, de Groot A, Bergman Å, van den Berg M, Westerink RH. Hexabromocyclododecane inhibits depolarization-induced increase in intracellular calcium levels and neurotransmitter release in PC12 cells. Toxicol Sci 2009;107:490-7.
- 190. Mariussen E, Fonnum F. The effect of bromi-

nated flame retardants on neurotransmitter uptake into rat brain synaptosomes and vesicles. Neurochem Int 2003;43:533-42.

- 191. Lilienthal H, van der Ven LT, Piersma AH, Vos JG. Effects of the brominated flame retardant hexabromocyclododecane (HBCD) on dopaminedependent behavior and brainstem auditory evoked potentials in a one-generation reproduction study in Wistar rats. Toxicol Lett 2009; 185:63-72.
- 192. National Toxicology Program (NTP). Toxicology and carcinogenesis studies of chlorinated paraffins (C12, 60% Chlorine) in F344/N rats and B6C3F1 mice. 1986; <u>http://ntp.niehs.nih.gov/ntp/htdocs/</u> LT\_rpts/tr308.pdf.
- 193. National Toxicology Program (NTP). Substance profiles: Chlorinated paraffins (C12, 60% Chlorine) CAS No. 108171-26-2. Report on carcinogens, 11<sup>th</sup> ed. 2005; http://ntp.niehs.nih. gov/ntp/roc/eleventh/profiles/s034chlo.pdf.
- 194. European Chemicals Agency (ECHA). Data on manufacture, import, export, uses and releases of alkanes, C10-13, chloro, SCCPs as well as information on potential alternatives to its use. 2008; http://echa.europa.eu/doc/consultations/recomme ndations/tech\_reports/tech\_rep\_alkanes\_chloro.pdf.
- 195. International Agency for Research on Cancer (IARC). Monographs on the evaluation of carcinogenic risks to humans. Volume 48. Some flame retardants and textile chemicals, and exposures in the textile manufacturing industry: Summary of data reported and evaluation. World Health Organization: Paris, France, 1990.
- 196. Bearr JS, Stapleton HM, Mitchelmore CL. Accumulation and DNA damage in fathead minnows (*Pimephales promelas*) exposed to 2 brominated flame-retardant mixtures, Firemaster 550 and Firemaster BZ-54. Environ Toxicol Chem 2010;29:722-9.
- 197. Lin K. Joint acute toxicity of tributyl phosphate and triphenyl phosphate to *Daphnia magna*. Environ Chem Lett 2009;7:309-12.
- 198. Chemtura. Material Safety Data Sheet #694, Product: Durad 150, 2006; http://www.chemtura. com.
- 199. Hudec T, Thean J, Kuehl D, Dougherty RC. Tris(dichloropropyl)phosphate, a mutagenic flame retardant: frequent occurrence in human seminal plasma. Science 1981;211:951-2.
- 200. US Environmental Protection Agency (US EPA). Furniture flame retardancy partnership: Environ-

mental profiles of chemical flame-retardant alternatives for low-density polyurethane foam. 2005; http://www.epa.gov/dfe/pubs/index.htm.

- 201. Meeker JD, Stapleton HM. House dust concentrations of organophosphate flame retardants in relation to hormone levels and semen quality parameters. Environ Health Perspect 2010;118: 318-23.
- 202. Betts K. Endocrine damper? Flame retardants linked to male hormone, sperm count changes. Environ Health Perspect 2010;118:A130.
- 203. World Health Organization (WHO). Polybrominated dibenzo-p-dioxins and dibenzofurans. Environmental Health Criteria 205. Geneva, 1998; <u>http://www.inchem.org/documents/ehc/ehc/</u>ehc20 5.htm.
- 204. United Nations Environment Program (UNEP). Supporting document for the draft technical paper developed in accordance with the work programmes on new persistent organic pollutants as adopted by the Conference of the Parties. 2010; <u>http://chm.pops.int/Convention/POPsReview</u> Committee/POPRCMeetings/POPRC6/POPRC6D ocuments/tabid/783/language/en-US/Default.aspx.
- 205. Weber R, Kuch B. Relevance of BFRs and thermal conditions on the formation pathways of brominated and brominated-chlorinated dibenzodioxins and dibenzofurans. Environ Int 2003; 29:699-710.
- 206. Zennegg M, Yu X, Wong MH, Weber RR. Fingerprints of chlorinated, brominated and mixed halogenated dioxins at two e-waste recycling sites in Guiyu, China. Organohalogen Compd 2009;71:2263-7.
- 207. Suzuki G, Someya M, Takahashi S, Takigami H, Sakai S, Tanabe S. Dioxin-like compounds in Japanese indoor dusts: Brominated dibenzofurans strongly contribute to dioxin-like activity evaluated by In Vitro bioassay. Proceedings of the 5<sup>th</sup> International Symposium on Brominated Flame Retardants. April 7-9 2010, Kyoto Japan. 2010; http://www.bfr2010.com/.
- 208. Suzuki G, Someya M, Takahashi S, Tanabe S, Sakai S-I, Takigami H. Dioxin-like activity in Japanese indoor dusts evaluated by means of in vitro bioassay and instrumental analysis: Brominated dibenzofurans are an important contributor. Environ Sci Technol 2010; Sep 22. [Epub ahead of print] DOI: 10.1021/es102021c.
- Franzblau A, Zwica L, Knutson K, Chen Q, Lee S-Y, Hong B, et al. An investigation of homes

with high concentrations of PCDDs, PCDFs, and/or dioxin-Like PCBs in house dust. J Occup Environ Hyg 2009;6:188-99.

- 210. Takigami H, Sozuki G, Hirai Y, Sakai S-I. Transfer of brominated flame retardants from components into dust inside television cabinets. Chemosphere 2008;73:161-9.
- 211. Rose M and Fernandes A. Are BFRs responsible for brominated dioxins and furans (PBDD/Fs) in food? Proceedings of the 5<sup>th</sup> International Symposium on Brominated Flame Retardants. April 7-9 2010, Kyoto Japan. 2010; <u>http://www.</u> bfr2010.com/.
- 212. Rose M, Fernandes A, Mortimer D. Brominated and mixed halogenated dioxins and furans (PBDD/Fs) in foods - a significant contribution to overall dioxin-like toxicity for some foods. Organohalogen Compd (in press).
- 213. Choi J-W, Fujimaki S, Kitamura K, Hashimoto S, Ito H, Suzuki N, et al. Polybrominated dibenzo-p-dioxins, dibenzofurans, and diphenyl ethers in Japanese human adipose tissue. Environ Sci Technol 2003;37:817-21.
- 214. Kotz A, Malisch R, Kypke K, Oehme M. PBDE, PBDD/F and mixed chlorinated-brominated PXDD/F in pooled human milk samples from different countries. Organohalogen Compd 2005; 67:1540-4.
- 215. Jogsten IE, Hagberg J, Lindström G, van Bavel B. Analysis of POPs in human samples reveal a contribution of brominated dioxin of up to 15% of the total dioxin TEQ. Chemosphere 2010; 8:113-20.
- 216. Ashizuka Y, Nakagawa R, Hori T, Yasutake D, Tobiishi K, Sasaki K. Determination of brominated flame retardants and brominated dioxins in fish collected from three regions of Japan. Mol Nutr Food Res 2008;52:273-83.
- 217. Fernandes A, Dicks P, Mortimer D, Gem M, Smith F, Driffield M, et al. Brominated and chlorinated dioxins, PCBs and brominated flame retardants in Scottish shellfish: Methodology, occurrence and human dietary exposure. Mol Nutr Food Res 2008;52:238-49.
- 218. Van Leeuwen R, Feeley M, Schrenk D, Larsen JL, Farland W, Younes M. Dioxins: WHO's tolerable daily intake (TDI) revisited. Chemosphere 2000;40:1095-101.
- Ota S, Aitawa H, Kondo Y, Takigami H, Hirai Y, Sakai S. Current status of polybrominated dibenzo-p-dioxins and furans (PBDD/DFs)

emission in Japan. Organohalogen Compd 2009;71:1340-5.

- 220. Bi X, Thomas G, Jones KC, Qu W, Sheng G, Martin FL, et al. Exposure of electronics dismantling workers to polybrominated diphenyl ethers, polychlorinated biphenyls, and organochlorine pesticides in South China. Environ Sci Technol 2007;41:5647-53.
- 221. Jin J, Wang Y, Yang C, Hu J, Liu W, Cui J, et al. Polybrominated diphenyl ethers in the serum and breast milk of the resident population from production area, China. Environ Int 2009;35: 1048-52.
- 222. Birnbaum LS, Staskal DF, Diliberto JJ. Health effects of polybrominated dibenzo-p-dioxins (PBDDs) and dibenzofurans (PBDFs). Environ Int 2003;29:855-60.
- 223. Brandt-Rauf PW, Fallon LFJ, Tarantini T, Idema C, Andrews L. Health hazards of fire fighters: exposure assessment. Brit J Ind Med 1988;45: 606-12.
- 224. Ebert J, Bahadir M. Formation of PBDD/F from flame-retarded plastic materials under thermal stress. Environ Int 2003;29:711-6.
- 225. Olsman H, Engwall M, Kammann U, Klempt M, Otte J, van Bavel B, et al. Relative differences in aryl hydrocarbon receptor-mediated response for 18 polybrominated and mixed halogenated dibenzo-p-dioxins and -furans in cell lines from four different species. Environ Toxicol Chem 2007;26:2448-54.
- 226. Samara F, Gullett BK, Harrison RO, Chu A, Clark GC. Determination of relative assay response factors for toxic chlorinated and brominated dioxins/furans using an enzyme immunoassay (EIA) and a chemically-activated luciferase gene expression cell bioassay (CALUX). Environ Int 2009;35:588-93.
- 227. Weber LW, Greim H. The toxicity of brominated and mixed-halogenated dibenzo-p-dioxins and dibenzofurans: An overview. J Toxicol Environ Health 1997;50:195-215.
- 228. Hanari N, Kannan K, Miyake Y, Okazawa T, Kodavanti PRS, Aldous KM, et al. Occurrence of polybrominated biphenyls, polybrominated dibenzo p-dioxins, and polybrominated dibenzofurans as impurities in commercial polybrominated diphenyl ether mixtures. Environ Sci Technol 2006;40:4400-5.
- 229. McAllister DL, Mazac CJ, Gorsich R, Freiberg M, Tondeur Y. Analysis of polymers containing

brominated diphenyl ethers as flame retardants after molding under various conditions. Chemosphere 1990;20:1537-41.

- 230. Kajiwara N, Noma, Takigami H. Photolysis studies of technical decabromodiphenyl ether (DecaBDE) and ethane (DeBDethane) in plastics under natural sunlight. Environ Sci Technol 2008;42:4404-9.
- 231. Kajiwara N, Takigami H. Behavior of additive brominated flame retardants in textile products. Proceedings of the 5<sup>th</sup> International Symposium on Brominated Flame Retardants. 7-9 April 2010, Kyoto, Japan. 2010; http://www. Bfr2010. com/.
- 232. Wang L-C, Wang Y-F, Hsi H-C, Chang-Chien G-P. Characterizing the emissions of polybrominated diphenyl ethers (PBDEs) and polybrominated dibenzo-p-dioxins and dibenzo-furans (PBDD/Fs) from metallurgical processes. Environ Sci Technol 2010;44:1240-6.
- 233. Gullett BK, Wyrzykowska B, Grandesso E, Touati A, Tabor DG, Ochoa GS. PCDD/F, PBDD/F, and PBDE emissions from open burning of a residential waste dump. Environ Sci Technol 2010;44:394-9.
- 234. United Nations Environment Program (UNEP). Technical review of the implications of recycling commercial pentabromodiphenyl ether and commercial octabromodiphenyl ether. 2010; http://chm.pops.int/Convention/POPsReviewCo mmittee/POPRCMeetings/POPRC6/POPRC6Do cuments/tabid/783/language/en-US/Default.aspx
- 235. Basel Action Network. Exporting harm—The high-tech trashing of Asia. 2002; <u>http://www.ban.org/E-waste/technotrashfinalcomp.pdf</u>.
- 236. Greenpeace. Poisoning the poor Electronic waste in Ghana. 2008; <u>http://www.greenpeace.org/raw/content/international/press/reports/poisoning-the-poor-electonic.pdf</u>.
- 237. Luo Q, Cai ZW, Wong MH. Polybrominated diphenyl ethers in fish and sediment from river polluted by electronic waste. Sci Total Environ 2007;383:115-27.
- Sjödin A, Patterson DGJ, Bergman Å. Brominated flame retardants in serum from U.S. blood donors. Environ Sci Technol 2001;35:3830-3.
- 239. Stapleton HM, Sjodin A, Jones RS, Niehuser S, Zhang Y, Patterson Jr DG. Serum levels of polybrominated diphenyl ethers (PBDEs) in foam recyclers and carpet installers working in the United States. Environ Sci Technol 2008;

42:3453-8.

- 240. Meyer H, Neupert M, Pump W. Flammschutzmittel entscheiden über die Wiederverwertbarkeit. Kunststoffe 1993;83:253-7.
- 241. Schlummer M, Gruber L, Mäurer A, Wolz G, van Eldik R. Characterisation of polymer fractions from waste electrical and electronic equipment (WEEE) and implications for waste management. Chemosphere 2007;67:1866-76.
- 242. Mark F. The characteristics of plastics-rich waste streams from end-of-life electrical and electronic equipment. Plastics Europe. 2006; <u>http://www</u>. plasticseurope.org.
- 243. Dawson RB, Landry SD. Recyclability of flame retardant HIPS, PC/ABS, and PPO/HIS used in electronic equipment. Proceedings of the International Symposium on Electronics and the Environment (ISEE), 2005;77-82.
- 244. Chen S-J, Ma Y-J, Wang J, Tian M, Luo X-J, Chen D, et al. Measurement and human exposure assessment of brominated flame retardants in household products from South China. J Hazard Mat 2010;176:979-84.
- 245. Hirai Y, Sakai S-I. Brominated flame retardants in recycled plastic products. Proceedings of the 4<sup>th</sup> International Symposium on Brominated Flame Retardants. Amsterdam, The Netherlands, 2007.
- 246. Chen S-J, Ma Y-J, Wang J, Chen D, Luo X-J, Mai B-X. Brominated flame retardants in children's toys: Concentration, composition, and children's exposure and risk assessment. Environ Sci Technol 2009;43:4200-6.
- 247. Sakai S, Watanabe J, Honda Y, Takatsuki H, Aoki I, Futamatsu M, et al. Combustion of brominated flame retardants and behavior of its byproducts. Chemosphere 2001;42:519-31.
- 248. Odabasi M, Bayram A, Elbir T, Seyfioglu R, Dumanoglu Y, Bozlaker A, et al. Electric arc furnaces for steel-making: Hot spots for persistent organic pollutants. Environ Sci Technol 2009;43:5205-11.
- 249. Vehlow J, Bergfeldt B, Jay K, Seifert H, Wanke T, Mark FE. Thermal treatment of E+E waste plastics. Waste Manag Res 2000;18:131-40.
- 250. Brunner PH, Fellner H. Setting priorities for waste management strategies in developing countries. Waste Manage Res 2007;25:234-40.
- 251. Wang L-C, Hsi H-C, Wang Y-F, Lin S-L, Chang-Chien G-P. Distribution of polybrominated diphenyl ethers (PBDEs) and poly-

brominated dibenzo-p-dioxins and dibenzofurans (PBDD/Fs) in municipal solid waste incinerators. Environ Pollut 2010;158:1595-1602.

- 252. Petreas M, Oros D. Polybrominated diphenyl ethers in California wastestreams. Chemosphere 2009;74:996-1001.
- 253. Danon-Schaffer, MN. Polybrominated diphenyl ethers in landfills from electronic waste. Dissertation, University of British Columbia. 2010.
- 254. Odusanya DO, Okonkwo JO, Botha B. Polybrominated diphenyl ethers (PBDEs) in leachates from selected landfill sites in South Africa. Waste Manag 2009;29:96-102.
- 255. Oliaei F, King P, Phillips L. Occurrence and concentrations of polybrominated diphenyl ethers (PBDEs) in Minnesota environment. Organohalogen Compd 2002;58:185-8.
- 256. Osako M, Yong-Jin K, Shin-ichi S. Leaching of brominated flame retardants in leachates from landfills in Japan. Chemosphere 2004;57:1571-9.
- 257. Allen A. Containment landfills: The myth of sustainability. Eng Geol 2001;60:3-19.
- 258. Buss SE, Butler AP, Johnston FM, Sollars CJ, Perry R. Mechanisms of leakage through synthetic landfill liner materials. Water Environ J 1995;9:353-9.
- 259. Price D, Liu Y, Hull TR, Milnes GJ, Kandola BK, Horrocks AR. Burning behavior of foam/cotton fabric combinations in the cone calorimeter. Polym Degrad Stabil 2002;77:213-20.
- 260. California Department of Consumer Affairs. Requirements, test procedure and apparatus for testing the flame retardance of resilient filling materials used in upholstered furniture. State of California, Department of Consumer Affairs, Bureau of Home Furnishings and Thermal Insulation. 2000; <u>http://www.bhfti.ca.gov/</u> industry/117.pdf.
- 261. Hirschler MM, Piansay T. Survey of small-scale flame spread test results of modern fabrics. Fire Mater 2007;31:373-86.
- 262. California Department of Consumer Affairs. Flammability test procedure for seating furniture for use in public occupancies. State of California, Department of Consumer Affairs, Bureau of Home Furnishings and Thermal Insulation. 1991;http://www.bhfti.ca.gov/industry/tb133.pdf.
- 263. Bush B. Hickory Springs Manufacturing, personal communication.

- 264. Hall JR. The smoking material fire problem. National Fire Protection Association, 2007;55 pp.
- 265. Consumer Product Safety Commission (CPSC). 16 CFR, Part 1634. Standard for the flammability of residential upholstered furniture. Federal Register, Rules and Regulations 73:11702-52. 2008; http://edocket.access.gpo.gov/2008/pdf/08-768.pdf.
- 266. Consumer Product Safety Commission (CPSC). 16 CFR, Part 1633. Standard for the flammability (open flame) of mattress sets. Federal Register, Rules and Regulations 71:13471-13523. 2006; http://www.cpsc.gov/businfo/frnotices/fr06/mattse ts.pdf.
- 267. Blum A. The case against candle resistant electronics, 2008; <u>http://greensciencepolicy.org/</u>files/standards/MASTERWhitepaper.pdf.
- 268. Digges KH, Gann RG, Grayson SJ, Hirschler MM, Lyon RE, Purser DA, et al. Human survivability in motor vehicle fires. Fire Mater 2008;32:249-58.
- 269. Webster TF, Watkins DJ, Walker C, Fraser AJ, Heiger-Bernays H, Stapleton HM, et al. PentaBDE alternatives in homes, offices and cars, Proceedings of the 5<sup>th</sup> International Symposium on Brominated Flame Retardants, April 7-9 2010, Kyoto Japan. <u>http://www.</u> bfr2010.com/.
- 270. Ahrens M. Manager, Fire Analysis Services, NFPA, personal communication.
- 271. National Fire Protection Association (NFPA). NFPA applauds Reynolds American Inc. announcement of product-wide switch to "fire-safe" cigarettes. 2007; <u>http://www.nfpa.org/news</u> Release Details.asp?categoryid=1545&itemId=36577.
- 272. Babrauskas V. Upholstered furniture heat release rates: Measurements and estimation. J Fire Sciences 1983;1: 9-32.
- 273. Schuhmann JG, Hartzell GE. Flaming combustion characteristics of upholstered furniture. J Fire Sciences 1989;7:368-402.
- 274. Talley TH. The Hugh Talley Company. Proceedings of the Polyurethane Foam Association, UFAC Open Flame Tests and Cigarette Ignition Tests, 1995; <u>http://www.pfa.org//abstracts/ab95.</u>html.
- 275. Medford RL, Ray DR. Upholstered furniture flammability: Fires ignited by small open flames and cigarettes. US Consumer Product Safety Commission, Washington, DC, 1997.

- 276. Babrauskas V, Harris RH, Gann RG, Levin BC, Lee BT, Peacock RD, et al. Fire hazard comparison of fire-retarded and non fire-retarded products. NBS Special Publication SP 749, (US) National Bureau of Standards. 1988.
- 277. Babrauskas V, Fire Science and Technology Inc, personal communication
- 278. Simonson M, Tullin C, Stripple H. Fire-LCA study of TV sets with V0 and HB enclosure material. Chemosphere 2002;46:737-44.
- 279. Simonson M, Andersson P, van den Berg M. Cost benefit analysis model for fire safety: Methodology and TV (DecaBDE) case study. SP Swedish National Testing and Research Institute. SP REPORT 28, 2006;1-65.
- 280. de Poortere M, Schonbach C, Simonson M. The fire safety of TV set enclosure materials, A survey of European statistics. Fire Mater 2000; 24:53-60.
- 281. Muir T. An attempt to replicate the risk management analysis of cost, benefits, and risks in the Deca-BDE and TV case study. Organohalogen Compd 2007;69:2611-4.
- 282. Hall JR. The U.S. home product report, 1990-1994 (appliances and equipment). NFPA Fire Analysis and Research Division, Quincy, MA, 1997.
- 283. UK Department of Trade and Industry. Consumer Safety Research - TV Fires (Europe). 1996.
- 284. Fisher MM, Mark FE, Kingsbury T, Vehlow J, Yamawaki T. Energy recovery in the sustainable recycling of plastics from end-of-life electrical and electronic products. IEEE International Symposium on Electronic and the Environment, New Orleans, LA, 2005.
- 285. Communities and Local Government. Fire statistics, United Kingdom 2006. 2008; http:// www.communities.gov.uk/publications/corporate /statistics/firestatisticsuk2006.
- 286. Purser DA. The performance of fire retardants in relation to toxicity, toxic hazard, and risk in fires. In: Grand A, Wilkie C, eds, Fire retardancy of polymeric materials. New York: Marcel Dekker Inc., 2000;449-99.
- 287. Wichman IS. Material flammability, combustion, toxicity and fire hazard in transportation. Prog Energ Combust 2003;29:247-99.
- 288. Schnipper AL, Smith-Hansen SE, Thomsen ES. Reduced combustion efficiency of chlorinated compounds, resulting in higher yields of carbon monoxide. Fire Mater 1995;19:61-4.

- 289. Ahrens M. Home fires that began with upholstered furniture. Fire Analysis and Research Division, National Fire Protection Association, 2008.
- 290. Diekman ST, Ballesteros MF, Berger LR, Caraballo RS, Kegler SR. Ecological level analysis of the relationship between smoking and residentialfire mortality. Injury Prev 2008;14: 228-31
- 291. Hall JR. US Unintentional Fire Death Rates by State. National Fire Protection Association (NFPA), Quincy, MA, 2008.
- 292. Hall JR. The smoking material fire problem. National Fire Protection Association (NFPA), 2010;1-47.
- 293. Coalition for Fire Safe Cigarettes. 2010; http:// www.firesafecigarettes.org.
- 294. ASTM F2417-09 Standard specification for fire safety for candles. <u>http://www.astm.org/Standards/</u>F2417.htm
- 295. BS EN 15493:2007. Candles. Specification for fire safety. British-Adopted European Standard. ISBN: 9780580565267. 2008; <u>http://shop</u>. bsigroup.com/en/ProductDetail/?pid=000000000 030145997.
- 296. Underwriters Laboratories. UL 1410: Television receivers and high-voltage video products. 1997; http://www.ul.com.
- 297. Hitachi. Application note /AN-007/: LCD backlighting technologies and configurations.

2004; <u>http://www.hitachi-displays-eu.com/doc/</u> AN-007\_Backlighting.pdf.

- 298. Castellano J. Chapter 5: Plasma display panels. In: Handbook of display technology. San Diego: Academic Press, 1972.
- 299. Wilson A. Polystyrene insulation: Does it belong in a green building? Environmental Building News, August 1, 2009.
- 300. Harrad SJ, Diamond ML. New Directions: Exposure to polybrominated diphenyl ethers (PBDEs) and polychlorinated biphenyls (PCBs): Current and future scenarios. Atmos Environ 2006;40:1187-8.
- 301. Windham GC, Pinney SM, Sjodin A, Lum R, Jones RS, Needham LL, et al. Body burdens of brominated flame retardants and other persistent organohalogenated compounds and their descriptors in US girls. Environ Res 2010;110: 251-7.
- 302. Weber R, Watson A, Webster T. New POPs -The unique challenge of controlling PBDEs under the Stockholm Convention. Proceedings of the 5th International Symposium on Brominated Flame Retardants. April 7-9 2010, Kyoto Japan. 2010;http://www.bfr2010.com/.
- 303. Web-based Injury Statistics Query and Reporting System (WISQARS<sup>TM</sup>). <u>http://www.cdc.gov/</u> <u>injury/</u>wisqars/index.html.